

MARKYT **O** Community Scorecard ©

Prepared for: City of Cockburn Prepared by: CATALYSE[®] Pty Ltd ©

March 2023



© Copyright CATALYSE[®] Pty Ltd 2023 Document Set ID: 11409064 Version: 1, Version Date: 22/03/2023

Contents

| Strategic overview | 3 |
|---|----|
| Approach | 5 |
| Overall performance | 11 |
| MARKYT [®] industry comparisons | 14 |
| MARKYT [®] community trends | 18 |
| MARKYT [®] community priorities | 21 |
| Community action plans | 24 |
| Performance against key pillars in the Strategic Community Plan: | |
| Governance | 31 |
| Community development | 46 |
| Community wellbeing | 54 |
| Local environment | 72 |
| Moving around | 82 |
| Economy | 87 |
| Overview of community variances | 92 |
| MARKYT [®] community priorities other stakeholder groups | 96 |



Strategic overview

MARKYT Strategic Overview

| | Vision | Liveability | | Gover | nance | Rates Value |
|-----------|---|---|------------|--|-------------------|--|
| | | | | | | \$ |
| | 43 | 77 | | 6 | 5 | 58 |
| | % agree | Performance Index Score | | Performance | Index Score | Performance Index Score |
| | 14% points <u>above</u> Industry Average and down 6% points from 2022 | 1 index point <u>above</u> Industry Average and down 2 points from 2022 | | 12 index po Industry Av down 2 point | erage and | 14 index points <u>above</u> Industry Average and on par with 2022 |
| | High performers (average r | ating good or better) | | | Community safet | y and crime prevention |
| | Cockburn Aquatic and Re | creation Centre | | | Streetscapes, tre | es and verges |
| ths | Library services Kerbside bin collection se | | ies | <u>, #</u> | Playgrounds, par | rks and reserves |
| Strengths | Relative to MARKYT [®] Indu | stry Standards | Priorities | ATT | Local shopping a | area / centre |
| Str | Marine facilities = Industry | - | Pri | * 1 | Seniors' care, se | rvices and facilities |
| | Local roadsYouth services and facilities | es | | 5. | CCTV cameras | |
| | Economic development a | nd job creation | | 淵 | Traffic managem | ent |



MARKYT

Approach

Purpose



Department of Local Government, Sport and Cultural Industries

GOVERNMENT OF WESTERN AUSTRALIA

DLGSC's Integrated Planning and Reporting Framework suggests that local councils review the Strategic Community Plan at least once every two years, and that the Corporate Business Plan is reviewed annually.

MARKYT **O** Community Scorecard

The City of Cockburn commissioned a MARKYT[®] Community Scorecard to:

- Support a review of the Strategic Community Plan (SCP) and Corporate Business Plan (CBP)
- Assess performance against objectives and key performance indicators in the SCP and CBP
- Determine community priorities
- Benchmark performance



City of Cockburn **Strategic Community Plan** 2020–2030





The Study

The City of Cockburn commissioned CATALYSE® to conduct an independent MARKYT[®] Community Scorecard.

Scorecard invitations were sent to 10,000 randomly selected households; 1,000 by mail and 9,000 by email. The City of Cockburn provided supporting promotions through its communication channels.



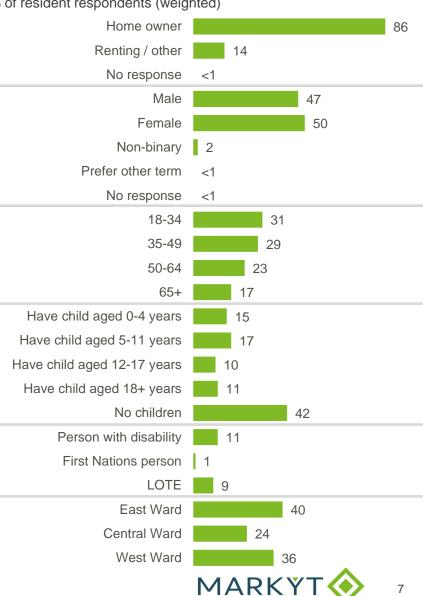
The scorecard was open from 30 January to 17 February 2023 and was completed by 872 community members with various connections to the City.

| Local resident | Out of area ratepayer | Visitor | City Employee |
|----------------|-----------------------|---------|---------------|
| 810 | 11 | 35 | 20 |

The main body of this report shows responses from local residents. As responses from the random sample (n=600) and opt-in sample (n=210) were similar, results have been combined in this report. Results from other community groups are reported separately at the end of this report.

Resident responses were weighted by age and gender to match the ABS Census population profile. Where sub-totals add to ±1% of the parts, this is due to rounding errors to zero decimal places.

% of resident respondents (weighted)



Document Set ID: 11409064 Version: 1, Version Date: 22/03/2023

LOTE: Language other than English

MARKYT Senchmarks | participating councils

CATALYSE[®] has conducted studies for close to 70 councils. When councils ask comparable questions, we publish the high and average scores to enable participating councils to recognise and learn from the industry leaders. In this report, the average and high scores are calculated from councils that have completed a MARKYT[®] accredited study within the past three years.



MARKYT Industry Standards | similar sized councils

Subset benchmark analysis has been conducted against similar sized councils to compare 'apples with apples'.







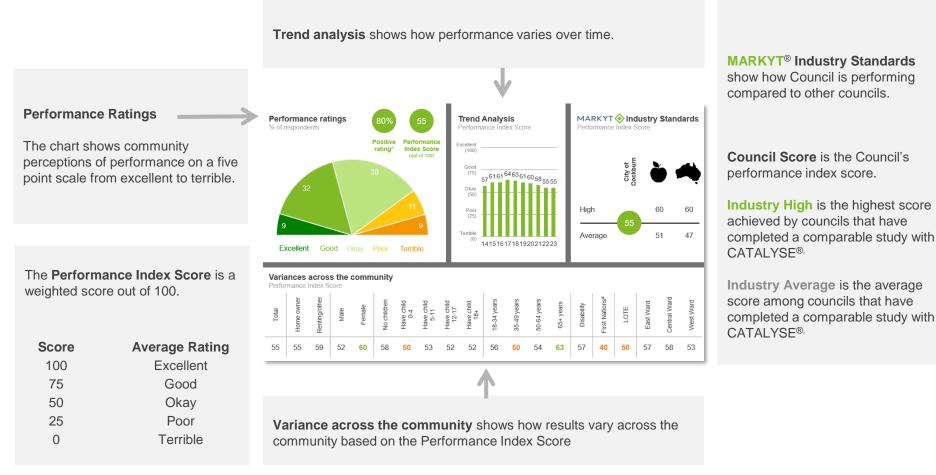








How to read performance dashboard charts

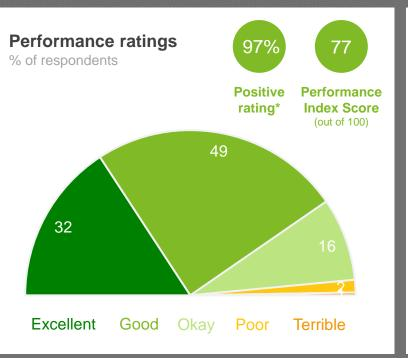


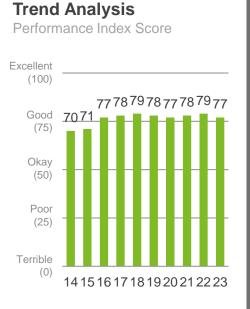




Overall Performance

Place to live





MARKYT Industry Standards



Variances across the community

Performance Index Score

| Total | Home owner | Renting/other | Male | Female | No children | Have child 0-4 | Have child 5-11 | Have child 12-17 | Have child 18+ | 18-34 years | 35-49 years | 50-64 years | 65+ years | Disability | First Nations# | LOTE | East Ward | Central Ward | West Ward |
|-------|------------|---------------|------|--------|-------------|-------------------|--------------------|---------------------|-------------------|-------------|-------------|-------------|-----------|------------|----------------|------|-----------|--------------|-----------|
| 77 | 77 | 76 | 76 | 79 | 78 | 74 | 74 | 78 | 79 | 76 | 75 | 79 | 81 | 76 | 63 | 71 | 80 | 73 | 77 |

Q. How would you rate performance in the following areas?

Document Set ID: 11409064 excludes 'unsure' and 'no response' (n = 805).

Versionitil/eVersion@Datex 22/03/2023 od + okay # Small sample size (<20 respondents)



12

Governing organisation





MARKYT **Industry Standards**

Performance Index Score



Variances across the community

Performance Index Score

| Total | Home owner | Renting/other | Male | Female | No children | Have child 0-4 | Have child 5-11 | Have child 12-17 | Have child 18+ | 18-34 years | 35-49 years | 50-64 years | 65+ years | Disability | First Nations# | LOTE | East Ward | Central Ward | West Ward |
|-------|------------|---------------|------|--------|-------------|-------------------|--------------------|---------------------|-------------------|-------------|-------------|-------------|-----------|------------|----------------|------|-----------|--------------|-----------|
| 65 | 64 | 68 | 62 | 68 | 67 | 58 | 61 | 65 | 64 | 65 | 61 | 64 | 72 | 62 | 51 | 59 | 67 | 66 | 62 |

Q. How would you rate performance in the following areas?

Document SerID: 11409064 excludes 'unsure' and 'no response' (n = 770).

VerSionitin/e/Persion/Datex 22/03/2023 od + okay # Small sample size (<20 respondents)



13

MARKYT (industry comparisons

Overall Performance | industry comparisons

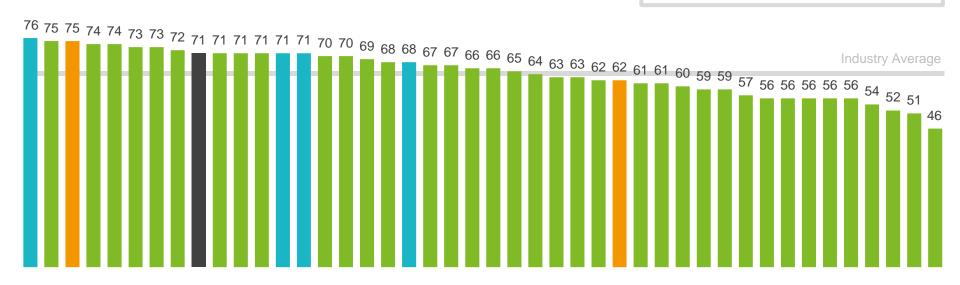
The 'Overall Performance Index Score' is a combined measure of the City of Cockburn as a 'place to live' and as a 'governing organisation'. The City of Cockburn's overall performance index score is 71 out of 100, 6 index points above the industry average.



average of 'place to live' and 'governing organisation'

- City of Cockburn
- Participating Councils
- Similar Sized Councils
- Neighbouring Councils







How to read the MARKYT Senchmark Matrix

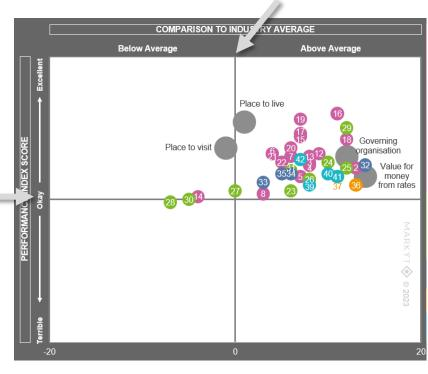
The MARKYT[®] Benchmark Matrix (shown in detail overleaf) illustrates how the community rates performance on individual measures, compared to how other councils are being rated by their communities.

There are two dimensions. The vertical axis maps community perceptions of performance for individual measures. The horizontal axis maps performance relative to the MARKYT[®] Industry Standards.



- Economy
- Governance

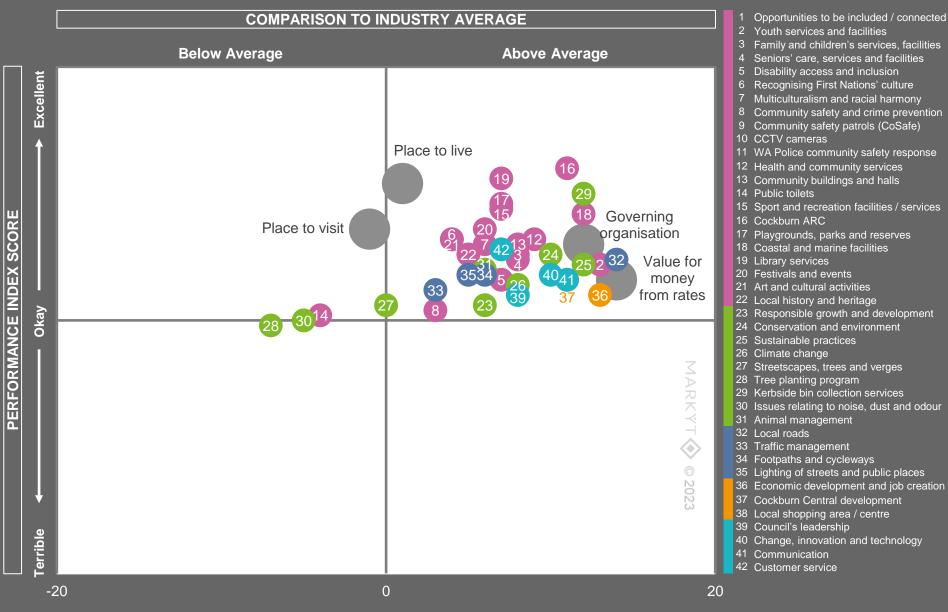
This line represents okay performance based on the MARKYT Performance Index Score. Higher performing service areas are placed above this line while lower performing areas are below it.



Councils aim to be on the right side of this line, with performance ABOVE the MARKYT[®] Industry Average.



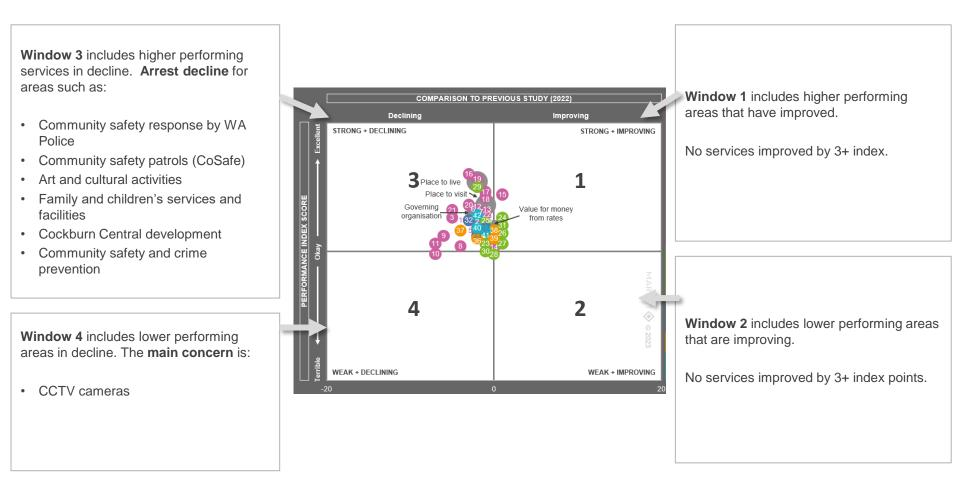
MARKYT Senchmark Matrix



MARKYT **O** community trends

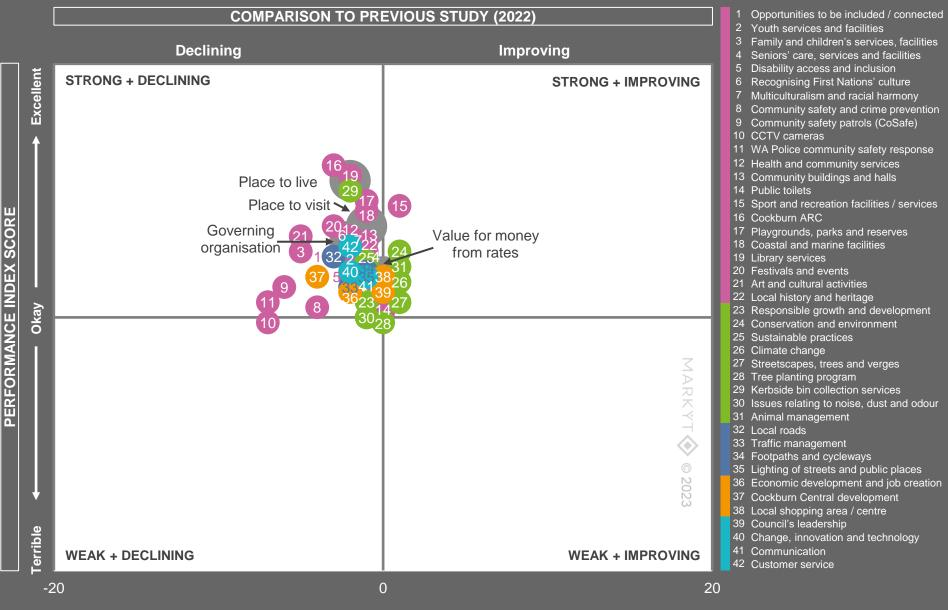
MARKYT **O** Community Trends Window

The MARKYT[®] Community Trends Window shows trends in performance over the past 2 years.





MARKYT **O** Community Trends Window



Document Wey 16: yeu 6: performance in the following areas? Base: All respondents, excludes unsure and no response. Version: 1, Version Date: 22/03/2023



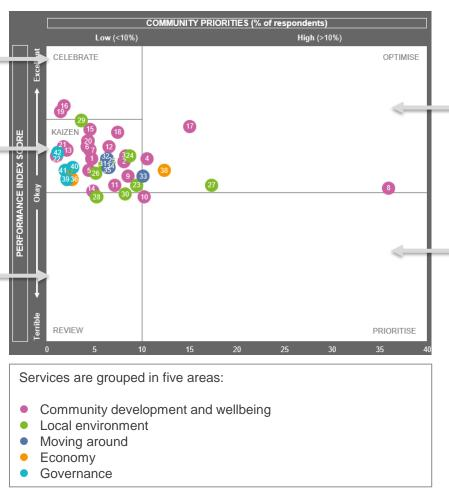
How to read the MARKYT I Community Priorities

The MARKYT[®] Community Priorities chart maps priorities against performance in all service areas.

CELEBRATE the City's highest performing areas.

KAIZEN: consider ways to continuously improve services with average ratings between okay and good to strive for service excellence

REVIEW lower performing areas.

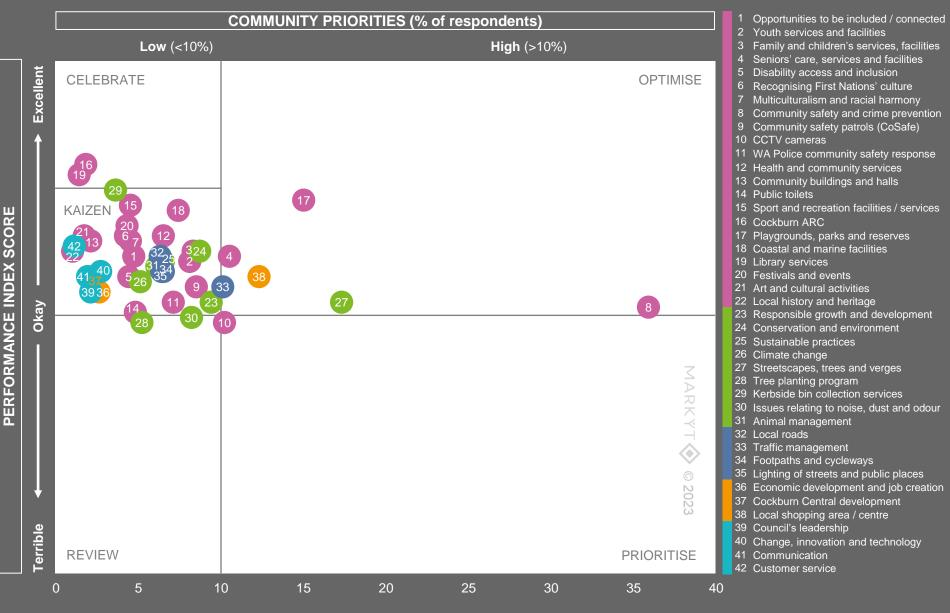


OPTIMISE higher performing services where the community would like enhancements to better meet their needs.

PRIORITISE lower performing services where the community would like the City to focus its attention.



MARKYT **O** Community Priorities



Q. How would you rate performance in the following areas? Base: All respondents, excludes unsure and no response. (n=varies)
Decument Set ID: 11409064
Over the next 1U years, which areas would you mostly like the City of Cockburn to focus on improving? Base: All respondents, excludes no response (n = 703)
Version: 1, Version Date: 22/03/2023

Community Action Plans

Top priorities

Community Action Plan Community safety and crime prevention (including CCTV)

Community driven actions

Community Voices

- Advocate for greater **police presence** across the City with more patrols and faster response times. Areas of concern include:
 - · Hooning especially motorbikes and dirt bikes
 - · Vandalism and graffiti
 - · Youth crime and antisocial behaviour
 - · Car theft and break-ins
- Provide greater security presence with more CoSafe patrols particularly in hotspots such train and bus stations, shopping centres, beaches and parks.
- Install more CCTV surveillance to deter crime, antisocial behaviour, and graffiti in known hotspots, and to deter hoon behaviour on busy roads and intersections, and along suburban streets.
- Provide better lighting.
- Provide **incentives for homeowners** to install security measures.
- Engage at-risk youth with educational and recreational programs.

"Maybe more visible police presence in Coolbellup and addressing known antisocial behaviours, especially fast and unsafe riding of off-road bikes (without helmets) in public areas such as streets, verges and parks."

"More police and security patrolling the area and tougher penalties for graffiti and damage to private property. Maybe more security cameras at intersections to catch criminals."

"More patrols around areas such as Gateways and in particular McDonalds area on Thursday evenings. Gangs of youth are a problem and we avoid the area when possible with our younger children."

"CoSafe needs to have more of a public presence and not just a car zipping about. More police or CoSafe presence where there is anti social behavior. There is a presence that is emerging in our public places and it is getting really bad."

"Better street lighting, more CoSafe and police patrols present, incentives to secure home ie grants for door screens, lighting."

> "More police presence, subsidy for security system installation, more security in shopping centre car parks"

"Installation of more cameras and make everyone aware of the installation to deter crime."

"More (CCTV) along Hope Road to capture the street racing and burn outs that happen late in the night. In between Bibra Dr and Progress Dr but also around surrounding streets."

"More CCTV in public areas and better police presence. Maybe subsidise home security services if you're with Cockburn Council, or through rates."

"More engagement with the youth age group involved by youth-type workers out on the streets. Use CoSafe and rangers also to engage and redirect to services, activities."

"More programs and support to engage youth."



Community Action Plan Streetscapes, trees and verges

Community driven actions

Community Voices

"More trees along streets and in any 'empty' space to promote a 'greener' environment."

"More planting in newer areas and selecting trees that are pretty and provide shade."

"Plant more native trees on verges and in open public space. Protect our nature. Get rid of concrete verges and plastic lawn."

"Verges are very, very dry or dead. The first thing people stop doing when finances are tight is looking after gardens. Can residents be given incentive (rebate on rates) to look after verges better."

"I would love to see the City make it easier for homeowners to make improvements to their verge and more encouragement to plant waterwise gardens."

"More incentives to plant local natives and other trees on verges as well as add extra plant sales at the TAFE and the wildlife centre."

> "Assistance to develop verges into green spaces without the owner having to be responsible for its costs."

"Better maintenance of weeds along road verges. The lack of maintenance makes the area look bad. More planting could alleviate this problem."

"Keep street trees alive, mow verges, stop cars parking on verges plant more trees and plants more greening of Cockburn"

> "Replacing trees that have died or have been damaged. Under planting with shrubs. Maintaining verges. Mulching."

"Rubbish bins around the areas in North Coogee should be cleaned inside and outside. Bins outside never cleaned with spills or waste dumped outside of the bins. It's very untidy. Waste "and rubbish along Orsino Blvd are an eyesore"

"More trees and better care of roadside verges. Spearwood into Henderson is strewn with litter."

"Clean up the area around Cockburn Cement and surrounding areas."



26

 Beautify streetscapes – plant more trees, shrubs and plants on verges, median strips, roundabouts and open space. Consider natives, colourful foliage and shade canopy.

 Encourage home-owners to plant and maintain their own verges and gardens by offering incentives, discounts and rebates.

 Improve verge maintenance – replace dead trees, remove weeds, mow grass etc.

· Keep streets clean with regular rubbish removal.

Community Action Plan Playgrounds, parks and reserves

Community driven actions

Community Voices

"In my area (Atwell) a lot of the local/ small public parks/ sporting areas are really old and need maintenance/ upgrading/ at this point replacement as they haven't been well maintained."

"Some playground areas in Hamilton Hill are poorly maintained compared with other areas. For example, the pump track next to Dixon reserve (and the basketball court) is failing into pieces, while North Coogee has a beautiful pump track."

"Make the playgrounds bigger to account for a range of ages. Have better shelters up, public toilets close by. Create a skate park within Success. Make pathways around parks to be like roads for the kids to ride bikes on."

"Upgrade the playgrounds in Lake Coogee to make them more interesting and adventurous for the children. They are mundane and lack the adventure and money spent as in the new developed areas on the east side of the freeway - Treeby and Piara Waters etc. The playgrounds there have massive slides and really good BMX tracks and pump tracks."

"Coogee Beach needs major revamp. It's dated. Playground is old. Toilets and benches are old. Big grassed area could be used better, with more facilities. Eg. Needs basketball court like South Beach. So many beaches along the coast from down south to northern beaches are so much better, modern and up with the times."

"There aren't enough public toilets in these areas which isn't ideal with young children. It also prevents people from utilising the BBQ areas for gatherings because there are better facilities in the City of Melville and Kwinana."

"Better shade/sun protection for playgrounds."

"Increased shade and BBQ areas."

"I would like the proposed, apparently approved, enclosed dog park at MacFaull Park in Spearwood to go ahead and get set up ASAP."

"Make an off-lead enclosed dog park at Radonich Park Stanford Gardens Beeliar."



- · Maintain and upgrade existing playground equipment.
- Advocate for new modern play areas that cater to a variety of age groups, e.g. adventure playgrounds, basketball courts, skate parks, pump tracks and water features.
- **Provide more amenities** for families e.g. benches, toilets, shade, BBQs and picnic areas.
- Provide more designated dog exercise areas on and off-leash, fenced and unfenced.

Community Action Plan Local shopping areas and centres

Community driven actions

Community Voices

"Improvements to Coolbellup Shopping area to make it more of a central gathering point for family and friends."

"Have the council members for Spearwood check out the Park Shopping Centre in Victoria Park and see what Phoenix Shopping Centre could look like."

"Phoenix shopping centre needs a big overhaul, more attractive for people to shop there."

"The shopping centre on Berrigan Drive is an eye sore for the area with little use to the community. Investment is needed to update it to make it safe and functional for the community."

"Southlake shopping is half decent, but it just feels so closed off and un-appealing with no outward facing cafes or eatery spaces for people to sit. The space needs improved frontage to become more inviting and a hub for locals. A spruce up of some of the store fronts inside would be good too."

"Support renovation/cleaning/sprucing up of old/tired/dirty/dilapidated local shopping areas, to attract new local businesses and customers. I would love to be able to shop more locally, but currently there is little close to me on offer, and I have to drive several suburbs away to get what I need/want."

> "The local Gateways is boring. Needs to have a facelift. Do more like Carousel movie theatre, restaurants, Myer."

> > "Parking and access around Gateways and the range of stores. I still have to go to Garden City for most of our shopping needs."

"I hear the shopping centre isn't safe after about 4. I was surprised to hear this, but I believe it is a major concern for businesses and customers. There needs to be changes and improvements to security."

"I understand this is probably outside of your control, but when will we have a cinema built at Cockburn? This is a huge area with the closest cinemas being Fremantle or Southlands. We seem to have most other things in Cockburn Gateway area but this is still lacking."



- Improve and upgrade local community shopping centres (eg Coolbellup, Phoenix, Berrigan Drive, Hamilton Hill) to create inviting community hubs with markets, cafes, restaurants and bars as places for people to gather and shop locally.
- Advocate for Cockburn Gateway to be upgraded. Suggestions include more restaurants, greater diversity of shops, a cinema and improved parking and security.

Community Action Plan Seniors' care, services and facilities

Community driven actions

Community Voices

- "More help for seniors to keep them in their homes longer. Also more places in care if staying at home is not possible."
- "More services for the elderly to access who need help . Home visits for those that are isolated, library book drop off service etc."
- "Local seniors' bus trips, free of course. Buddy system for single, lonely seniors, help at home just general home help - garden, chats to resident."

"Easier access to senior centers and more activities for seniors to be involved. Eg transport to local centers from different suburbs. Not all citizens have transport therefore they do not attend."

"More transport services. eg. I cannot get to ARC. I can get seniors transport to the Seniors Centre for example."

"Greater number of ACROD bays at shopping centres. Coles Beeliar has 4 ACROD bays available. Should be more required."

"Maintain all pathways so they are usable for people of poor mobility."

"Senior activities centres in each suburb."

"New seniors centre located in Cockburn central would allow those seniors who live too far from Spearwood to attend the seniors centre. A dedicated place for seniors in the southern suburbs would be a huge asset as our population is rapidly aging."

"Somewhere other than CARC (which is too daunting to visit) for elderly persons to exercise and maintain general body health appropriate to their age group."

> "More easy to access information on what is available in the City. Especially help around the home."

"More information on what is happening in the area for seniors. Opportunities to learn more easy things like crotchet to first aid"

"To try and let new residents know of the services that are available."



- Provide improved **home care services** and assistance to enable seniors to live at home for longer.
- Improve transport and accessibility for seniors provide a community bus, more parking and ensure footpaths are well maintained and safe for mobility scooters and wheelchairs.
- Provide more dedicated spaces with a range of activities for seniors to socialise and connect – eg exercise classes, art and craft classes and social outings
- Provide easy to access **information** about services and activities available for seniors.

Community Action Plan Traffic management

Community driven actions

Community Voices

"Traffic furniture needs to be installed on King Street as it's essentially a race track to the beach and Coogee Common."

"Stop traffic cutting through and speeding through suburban streets. There is a need to block streets so only local residents have access, eg City of Belmont."

"The traffic on Rigby Avenue, Mell Road and Gerovich Way is terrible. What appalling planning and failure to respond to resident complaints. You need to get the traffic off these roads. Pollution for the residents."

"Red light cameras in Hamilton Hill, specifically at the Forrest Road - Carrington Street intersection. As population density increases with sub-divided properties, Hamilton Hill now has more traffic and more traffic using the suburb as a thoroughfare. No effort appears to be made in managing traffic with substantial amount of red light offenders, hooning, aggressive drivers."

"Traffic lights or a roundabout are needed at the crossroad of Orsino and Pantheon. There are so many near misses, traffic volume has increased, including vehicles, cyclists and pedestrians."

"The intersection at crossroads of Phoenix Rd, Port Kembla Dr & Deller Dr needs attention. It's very unsafe especially with the number of people doing U-turns from the petrol station & coming from Port Kembla making their way down to Northlake Rd."

> "Roundabouts or traffic lights need to be installed along intersections on North Lake Road to make it safer to turn right. Currently there are frequent accidents specifically on the Elderberry Drive intersection."

"More ways to slow traffic down near schools, extra Ranger Patrols to deter people from parking on footpaths near schools (Harmony Primary and Atwell College are terrible)."

"The speed of vehicles going past our local schools is frightening. The City needs to work with Main Roads and the Police to do something. Raised pedestrian crossings, more electronic signs, more Police doing speed checks."

"Traffic management around the Cockburn Shopping Centre and along Wentworth Parade as there are many accidents weekly due to bad design of the carpark and the amount of traffic in and out of it that causes backups"

> Traffic around the Cockburn shopping centre is terrible especially on weekends with limited access and exit points.

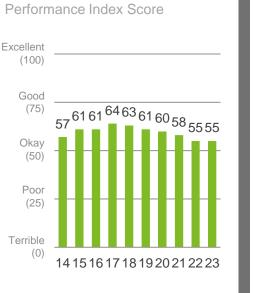


- Address heavy traffic and hooning on local suburban roads - consider traffic calming measures and closing roads to local traffic only. Specific mentions include Rigby Avenue, Mell Road, Gerovich Way, Hamilton Road, Healy Road, Liddelow Road, and King Street.
- Conduct a **review of intersections** to improve traffic flow and safety consider roundabouts, traffic lights, red light cameras and widening intersections.
- Conduct a review of traffic around local schools look at traffic slowing measures and parking control.
- Review traffic access to and from Gateway Shopping Centre.

Governance

Council's leadership

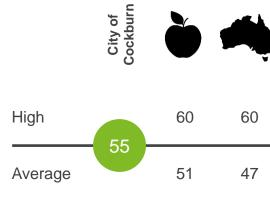




Trend Analysis

MARKYT **Industry Standards**

Performance Index Score



Variances across the community

Performance Index Score

| Total | Home owner | Renting/other | Male | Female | No children | Have child 0-4 | Have child 5-11 | Have child 12-17 | Have child 18+ | 18-34 years | 35-49 years | 50-64 years | 65+ years | Disability | First Nations# | LOTE | East Ward | Central Ward | West Ward |
|-------|------------|---------------|------|--------|-------------|-------------------|--------------------|---------------------|-------------------|-------------|-------------|-------------|-----------|------------|----------------|------|-----------|--------------|-----------|
| 55 | 55 | 59 | 52 | 60 | 58 | 50 | 53 | 52 | 52 | 56 | 50 | 54 | 63 | 57 | 40 | 50 | 57 | 58 | 53 |

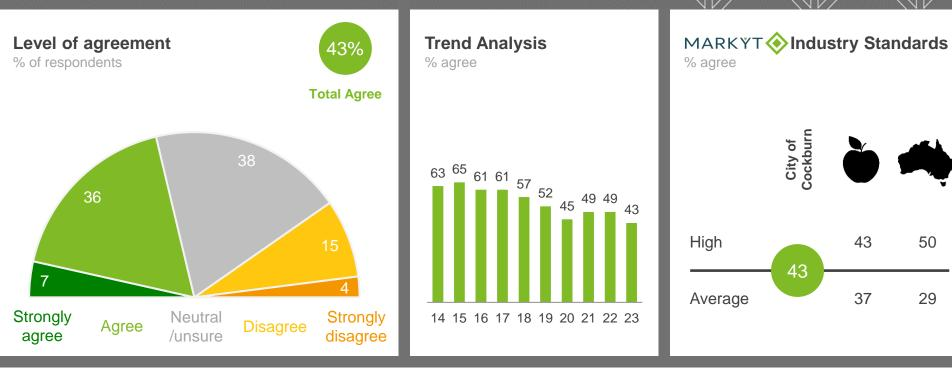
Q. How would you rate performance in the following areas?

Document SerID: 11409064 excludes 'unsure' and 'no response' (n = 463).

VerSionitin/e/Persion/Datex 22/03/2023 od + okay # Small sample size (<20 respondents)



The City has developed and communicated a clear vision for the area



Variances across the community % agree

| 70 agr | | | | | |
|--------|------|-------|----|-----|--|
| la | wner | other | (D | ale | |

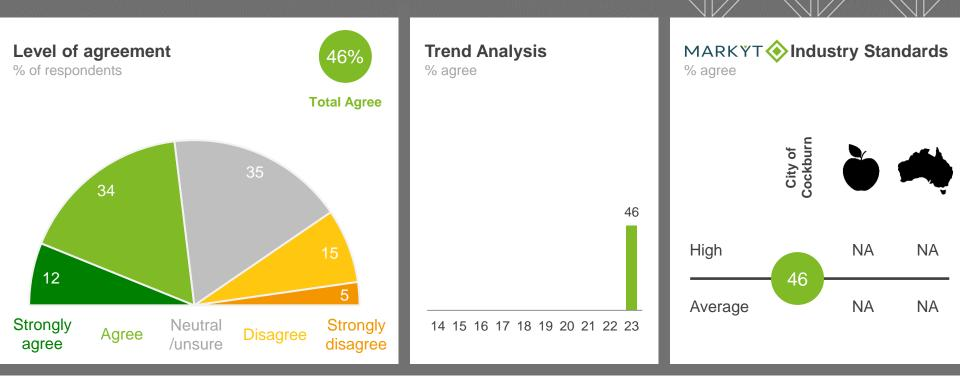
| Total | Home owner | Renting/other | Male | Female | No children | Have child 0-4 | Have child 5-11 | | | | | | 65+ years | Disability | First Nations# | LOTE | East Ward | Central Ward | West Ward |
|-------|------------|---------------|------|--------|-------------|-------------------|--------------------|----|----|----|----|----|-----------|------------|----------------|------|-----------|--------------|-----------|
| 43 | 41 | 49 | 43 | 43 | 47 | 31 | 43 | 36 | 37 | 42 | 38 | 40 | 53 | 39 | 13 | 41 | 44 | 46 | 39 |

Q. How strongly do you agree or disagree with the following statements?

Document Set Do 1100966 excludes 'no response' (n = 791). # Small sample size (<20 respondents) Version: 1, Version Date: 22/03/2023



The City of Cockburn is the best place to be



Variances across the community % agree

| 70 agi | | | | | | | | | | | | | | | | | | | |
|--------|------------|---------------|------|--------|-------------|-------------------|--------------------|---------------------|-------------------|-------------|-------------|-------------|-----------|------------|----------------|------|-----------|--------------|-----------|
| Total | Home owner | Renting/other | Male | Female | No children | Have child 0-4 | Have child 5-11 | Have child 12-17 | Have child 18+ | 18-34 years | 35-49 years | 50-64 years | 65+ years | Disability | First Nations# | LOTE | East Ward | Central Ward | West Ward |
| 46 | 46 | 46 | 43 | 49 | 49 | 39 | 45 | 43 | 47 | 40 | 45 | 47 | 56 | 54 | 25 | 52 | 44 | 42 | 51 |

Q. How strongly do you agree or disagree with the following statements?

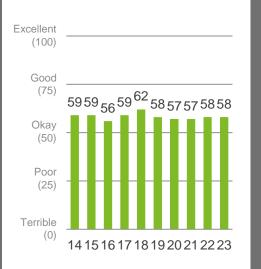
Document Set Do 1140906 excludes 'no response' (n = 785). # Small sample size (<20 respondents) Version: 1, Version Date: 22/03/2023



34

Value for money from Council rates



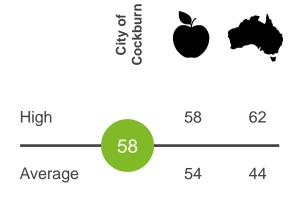


Trend Analysis

Performance Index Score

MARKYT **Industry Standards**

Performance Index Score



Variances across the community

Performance Index Score

| Total | Home owner | Renting/other | Male | Female | No children | Have child 0-4 | Have child 5-11 | Have child 12-17 | Have child 18+ | 18-34 years | 35-49 years | 50-64 years | 65+ years | Disability | First Nations# | LOTE | East Ward | Central Ward | West Ward |
|-------|------------|---------------|------|--------|-------------|-------------------|--------------------|---------------------|-------------------|-------------|-------------|-------------|-----------|------------|----------------|------|-----------|--------------|-----------|
| 58 | 58 | 60 | 56 | 60 | 61 | 52 | 53 | 56 | 55 | 60 | 53 | 55 | 66 | 57 | 54 | 48 | 61 | 56 | 56 |

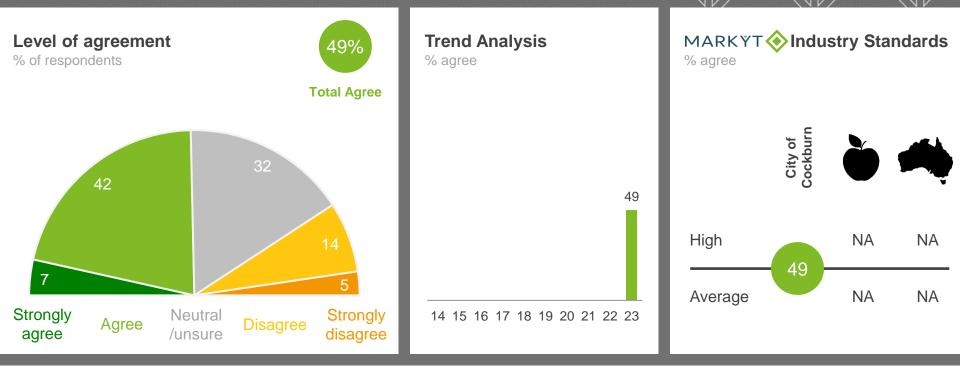
Q. How would you rate performance in the following areas?

Document Ser ID: 11409064 excludes 'unsure' and 'no response' (n = 721).

Versionitit/eVersion_Datex 22/03/2023 od + okay # Small sample size (<20 respondents)



I have opportunities to have a say on things happening in my area



Variances across the community % agree

| 70 agi | 00 | | | | | | | | | | | | | | | | | | |
|--------|------------|---------------|------|--------|-------------|-------------------|--------------------|---------------------|-------------------|-------------|-------------|-------------|-----------|------------|----------------|------|-----------|--------------|-----------|
| Total | Home owner | Renting/other | Male | Female | No children | Have child 0-4 | Have child 5-11 | Have child 12-17 | Have child 18+ | 18-34 years | 35-49 years | 50-64 years | 65+ years | Disability | First Nations# | LOTE | East Ward | Central Ward | West Ward |
| 49 | 50 | 43 | 46 | 54 | 53 | 38 | 45 | 45 | 46 | 45 | 44 | 53 | 60 | 43 | 44 | 30 | 49 | 51 | 48 |

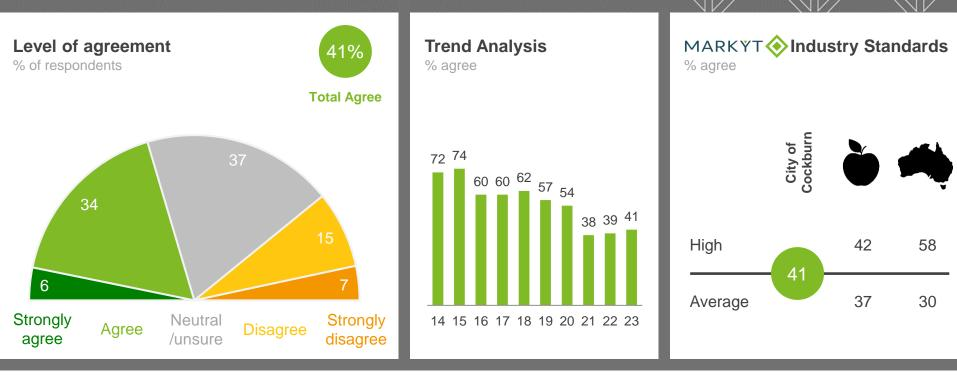
Q. How strongly do you agree or disagree with the following statements?

Document Set Do 1140906 excludes 'no response' (n = 792). # Small sample size (<20 respondents) Version: 1, Version Date: 22/03/2023



36

The City has a good understanding of community needs



Variances across the community

% agree

| Total | Home owner | Renting/other | Male | Female | No children | Have child 0-4 | Have child 5-11 | Have child 12-17 | Have child 18+ | 18-34 years | 35-49 years | 50-64 years | 65+ years | Disability | First Nations# | LOTE | East Ward | Central Ward | West Ward |
|-------|------------|---------------|------|--------|-------------|-------------------|--------------------|---------------------|-------------------|-------------|-------------|-------------|-----------|------------|----------------|------|-----------|--------------|-----------|
| 41 | 40 | 43 | 39 | 44 | 46 | 32 | 36 | 40 | 29 | 41 | 36 | 37 | 55 | 37 | 12 | 19 | 42 | 46 | 37 |



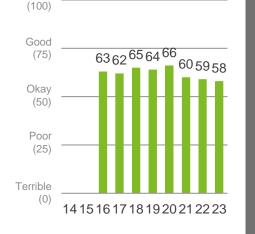
Document Set Do 1140906 excludes 'no response' (n = 792). # Small sample size (<20 respondents) Version: 1, Version Date: 22/03/2023



How the community is informed about what's happening in the local area

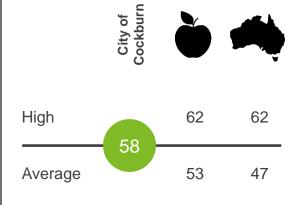






MARKYT **Industry Standards**

Performance Index Score



Variances across the community

Performance Index Score

| Total | Home owner | Renting/other | Male | Female | No children | Have child 0-4 | Have child 5-11 | Have child 12-17 | Have child 18+ | 18-34 years | 35-49 years | 50-64 years | 65+ years | Disability | First Nations# | LOTE | East Ward | Central Ward | West Ward |
|-------|------------|---------------|------|--------|-------------|-------------------|--------------------|---------------------|-------------------|-------------|-------------|-------------|-----------|------------|----------------|------|-----------|--------------|-----------|
| 58 | 57 | 59 | 54 | 61 | 61 | 53 | 56 | 54 | 55 | 56 | 54 | 57 | 66 | 57 | 52 | 53 | 58 | 59 | 56 |

Q. How would you rate performance in the following areas?

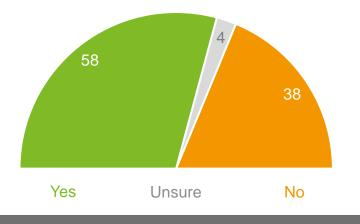
Base: All respondents excludes 'unsure' and 'no response' (n = 644).

Versionitin/eVersiongDatex 22/03/2023 od + okay # Small sample size (<20 respondents)



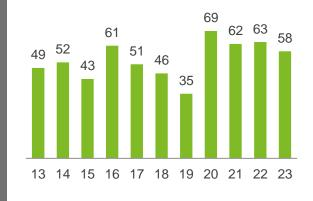
Cockburn 'Soundings' readership

Over the past 12 months, have you read the City's weekly 'Soundings' update in the local newspaper with Council news and information? % of respondents



Trend Analysis

% yes



MARKY

Variances across the community

| % yes | | | | | | | | | | | | | | | | | | | |
|-------|------------|---------------|------|--------|-------------|-------------------|--------------------|---------------------|-------------------|-------------|-------------|-------------|-----------|------------|----------------|------|-----------|--------------|-----------|
| Total | Home owner | Renting/other | Male | Female | No children | Have child 0-4 | Have child 5-11 | Have child 12-17 | Have child 18+ | 18-34 years | 35-49 years | 50-64 years | 65+ years | Disability | First Nations# | LOTE | East Ward | Central Ward | West Ward |
| 58 | 60 | 49 | 59 | 58 | 61 | 48 | 63 | 61 | 58 | 41 | 59 | 66 | 73 | 68 | 28 | 52 | 51 | 52 | 69 |

Q. Over the past 12 months, have you read the City's weekly 'Soundings' update in the local newspaper with Council news and information? Document Ser ID: 11409064

version: All version date: 92/03/2023 'no response' (n = 668). # Small sample size (<20 respondents)

Preferred communication channels

Community members prefer a mix of digital, social and traditional communication channels to stay up to date with what's happening in the City of Cockburn.

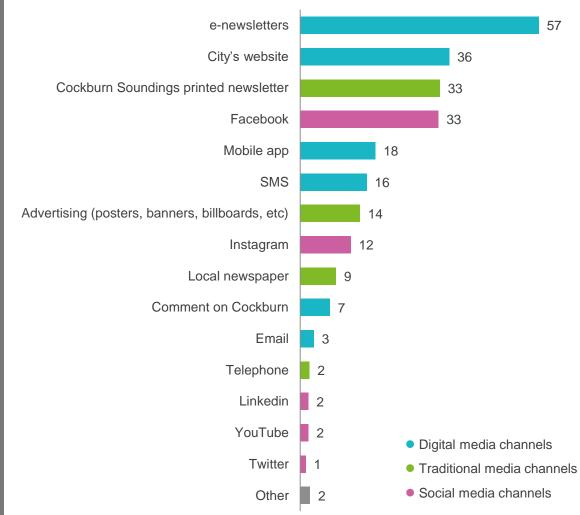
With digital and social streams, e-newsletters are the most popular communication channel (selected by 57% of respondents), followed by the City's Website (36%) and Facebook (33%).

With traditional streams, Cockburn Soundings printed newsletters are the most popular source of information (33%), followed by advertising posters, banners and billboards (14%) and the local newspaper (9%).

There is some interest in a mobile app (18%), SMS (16%) and Instagram (12%). There is little interest in Linkedin and YouTube (2%) or Twitter (1%).

Preferred sources of information

% of respondents



Q. How would you prefer to receive information and updates from the City of Cockburn about what's Decementiset IP: 114090641 area? Base: All respondents, excludes 'unsure' and 'no response' (n = 657). Version: 1, Version Date: 22/03/2023

Preferred communication channels | historical trends

Community support for e-newsletters has come back up over the past 12 months, on par with 2021.

Interest in the mobile app is trending upwards over the past two years, increasing from 12% to 18%.

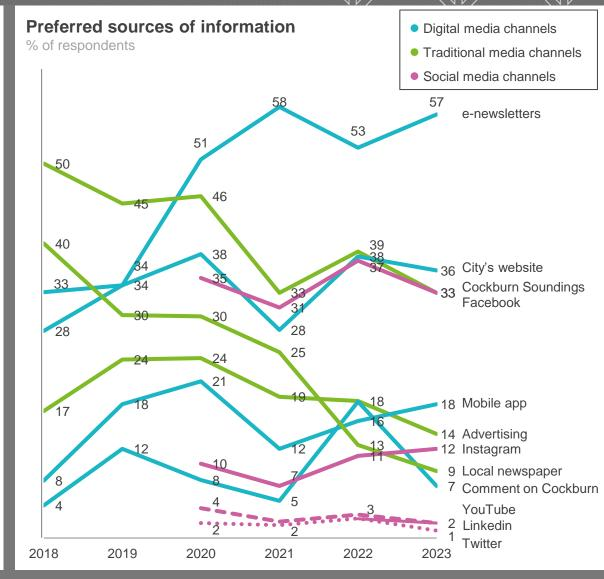
Preferences for Cockburn Soundings, the City's website and Facebook have all dropped slightly, but remain fairly steady.

Facebook continues to be the most popular social media channel, ahead of Instagram. There continues to be little interest in YouTube, Linkedin and Twitter.

Preference for advertising continues to trend downwards and is at an all-time low.

Preference for local newspapers is at an all-time low.

Interest in Comment on Cockburn has dropped off after hitting an all-time high last year.



Q. How would you prefer to receive information and updates from the City of Cockburn about what's happening in Document Set ID: 11409064 Version: All Version Date: 22/03/2023: 'unsure' and 'no response'. (n=657)

MARKY

Preferences vary across the community. In the table below, strong preferences are in green (mentioned by 50% or more), moderate preferences in orange (mentioned by 40% to 49%) and yellow (30% to 39%).

Key observations are:

- E-newsletters are the top preference across nearly all community groups.
- The City's website is more strongly preferred by renters, 18-34 year olds and residents of the Central Ward.
- Cockburn Soundings is more strongly preferred by seniors and renters.
- Facebook is more strongly preferred by 35-49 year olds and parents with children aged 0-17 years.

| Community Variances % of respondents | All respondents | Home owner | Renting/other | Male | Female | No children | Have child 0-4 | Have child 5-11 | | Have child 18+ | 18-34 years | 35-49 years | 50-64 years | 65+ years | Disability | First Nations# | LOTE | East Ward | Central Ward | West Ward |
|---|--------------------|------------|---------------|------|--------|-------------|-------------------|--------------------|----|-------------------|-------------|-------------|-------------|-----------|------------|----------------|------|-----------|--------------|-----------|
| e-newletters | 57 | 58 | 52 | 57 | 57 | 58 | 53 | 58 | 52 | 65 | 60 | 57 | 59 | 50 | 46 | 39 | 56 | 60 | 57 | 54 |
| City's website | 36 | 34 | 47 | 37 | 34 | 39 | 34 | 33 | 28 | 35 | 44 | 32 | 31 | 36 | 39 | 38 | 30 | 33 | 40 | 35 |
| Printed newsletter (Cockburn Soundings) | 33 | 32 | 43 | 31 | 36 | 37 | 16 | 33 | 37 | 37 | 23 | 31 | 33 | 51 | 38 | 21 | 23 | 33 | 34 | 34 |
| Facebook | 33 | 33 | 33 | 27 | 39 | 26 | 41 | 46 | 46 | 37 | 36 | 43 | 31 | 16 | 28 | 7 | 30 | 37 | 34 | 28 |
| Mobile app | 18 | 18 | 22 | 20 | 16 | 16 | 20 | 21 | 24 | 15 | 22 | 20 | 16 | 11 | 15 | 13 | 14 | 19 | 17 | 18 |
| SMS | 16 | 16 | 14 | 18 | 14 | 12 | 21 | 21 | 19 | 19 | 13 | 19 | 17 | 13 | 11 | 24 | 17 | 14 | 11 | 20 |
| Advertising (posters, outdoor signs, billboards, etc) | 14 | 12 | 29 | 8 | 19 | 16 | 11 | 12 | 16 | 12 | 20 | 16 | 8 | 11 | 14 | 6 | 14 | 17 | 14 | 11 |
| Instagram | 12 | 11 | 22 | 7 | 16 | 12 | 13 | 15 | 11 | 11 | 24 | 12 | 7 | 1 | 10 | 0 | 14 | 14 | 14 | 8 |
| Local newspaper (Perth Now) | 9 | 8 | 13 | 8 | 10 | 10 | 5 | 5 | 7 | 10 | 10 | 7 | 7 | 10 | 7 | 0 | 23 | 10 | 9 | 7 |
| Consultation website (Comment on Cockburn) | 7 | 8 | 1 | 8 | 6 | 8 | 5 | 4 | 8 | 8 | 5 | 7 | 9 | 7 | 9 | 0 | 4 | 6 | 8 | 8 |
| Email | 3 | 3 | 2 | 5 | 2 | 3 | 3 | 2 | 1 | 2 | 5 | 3 | 3 | 1 | 1 | 0 | 2 | 5 | 3 | 2 |
| Telephone | 2 | 2 | 4 | 2 | 2 | 2 | 2 | 1 | 4 | 4 | 0 | 2 | 3 | 5 | 2 | 0 | 6 | 2 | 1 | 3 |
| LinkedIn | 2 | 2 | 1 | 3 | 0 | 2 | 1 | 3 | 4 | 1 | 5 | 1 | 1 | 0 | 0 | 0 | 1 | 2 | 4 | 1 |
| YouTube | 2 | 2 | 5 | 1 | 2 | 2 | 2 | 1 | 4 | 2 | 2 | 3 | 1 | 2 | 1 | 0 | 3 | 1 | 3 | 2 |
| Twitter | 1 | 1 | 4 | 2 | 1 | 2 | 1 | 1 | 2 | 1 | 2 | 1 | 1 | 0 | 0 | 0 | 0 | 2 | 3 | 0 |
| Other | 2 | 3 | 1 | 3 | 2 | 2 | 0 | 2 | 1 | 3 | 2 | 2 | 2 | 4 | 3 | 6 | 1 | 2 | 0 | 4 |

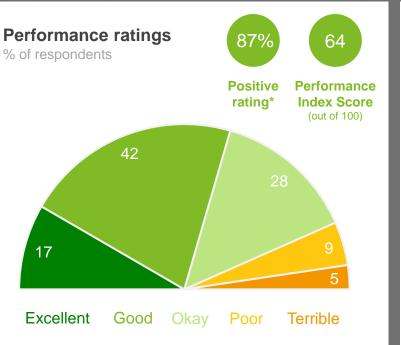
Q. How would you prefer to receive information and updates from the City of Cockburn about what's happening in

MARKŸT�

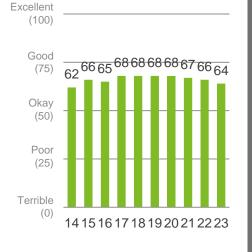
Version: All Version Date: 22/03/2023: 'unsure' and 'no response' (n = 657). # Small sample size (<20 respondents)



Customer service

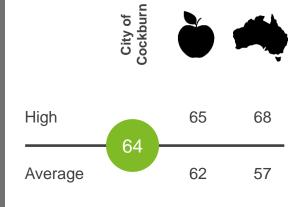


Trend Analysis Performance Index Score



MARKYT Industry Standards

Performance Index Score



Variances across the community

Performance Index Score

| Total | Home owner | Renting/other | Male | Female | No children | Have child 0-4 | Have child 5-11 | Have child 12-17 | Have child 18+ | 18-34 years | 35-49 years | 50-64 years | 65+ years | Disability | First Nations# | LOTE | East Ward | Central Ward | West Ward |
|-------|------------|---------------|------|--------|-------------|-------------------|--------------------|---------------------|-------------------|-------------|-------------|-------------|-----------|------------|----------------|------|-----------|--------------|-----------|
| 64 | 64 | 66 | 62 | 67 | 67 | 62 | 59 | 63 | 62 | 67 | 60 | 64 | 69 | 63 | 60 | 56 | 63 | 69 | 63 |

Q. How would you rate performance in the following areas?

Document Set ID: 11409064 excludes 'unsure' and 'no response' (n = 568).

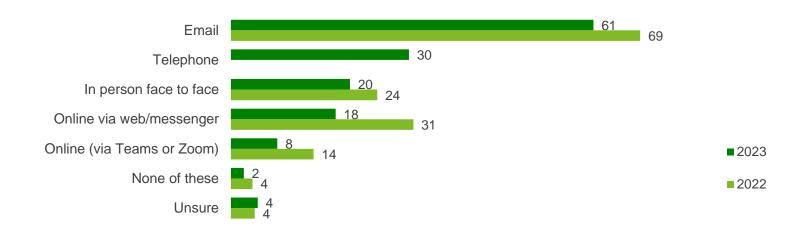
Versionitin/eVersiongDatex.22/03/2023 od + okay # Small sample size (<20 respondents)



Preferred channels for simple transactions and services

Preferred channels for simple transactions and services

% of respondents



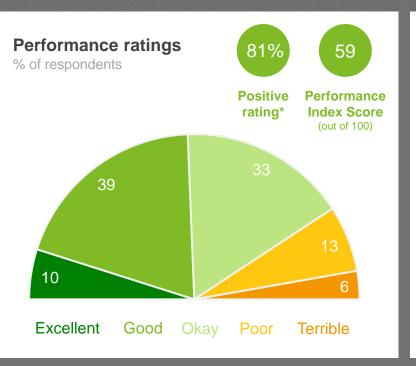
| Variances across the community Performance Index Score | All respondents | Home owner | Renting/other | Male | Female | No children | Have child 0-4 | Have child 5-11 | Have child 12-17 | Have child 18+ | 18-34 years | 35-49 years | 50-64 years | 65+ years | Disability | First Nations# | LOTE | East Ward | Central Ward | West Ward |
|--|--------------------|------------|---------------|------|--------|-------------|-------------------|--------------------|---------------------|-------------------|-------------|-------------|-------------|-----------|------------|----------------|------|-----------|--------------|-----------|
| Email | 61 | 62 | 50 | 60 | 61 | 58 | 68 | 67 | 61 | 59 | 59 | 62 | 62 | 59 | 55 | 25 | 53 | 67 | 63 | 54 |
| Telephone | 30 | 30 | 26 | 28 | 31 | 32 | 29 | 26 | 28 | 34 | 31 | 27 | 30 | 33 | 28 | 34 | 26 | 29 | 31 | 29 |
| In person face to face | 20 | 18 | 37 | 25 | 14 | 23 | 12 | 17 | 16 | 26 | 22 | 13 | 23 | 23 | 26 | 48 | 29 | 16 | 21 | 23 |
| Online via web/messenger | 18 | 18 | 12 | 16 | 20 | 18 | 16 | 19 | 17 | 17 | 22 | 22 | 9 | 15 | 12 | 6 | 11 | 20 | 25 | 11 |
| Online (via Teams or Zoom) | 8 | 8 | 5 | 11 | 5 | 7 | 10 | 9 | 5 | 9 | 11 | 7 | 8 | 4 | 2 | 7 | 8 | 8 | 5 | 10 |

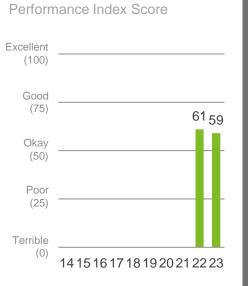
Q. For simple transactions and services, how would you prefer to engage with the City?

Document Set Do 1120906 excludes 'unsure' and 'no response' (n = 671). # Small sample size (<20 respondents) Version 1, Version Date: 22/03/2023



Embracing change, innovation and technology





Trend Analysis

MARKYT Industry Standards

High 59 60 Average 57 49

Variances across the community

Performance Index Score

| Total | Home owner | Renting/other | Male | Female | No children | Have child 0-4 | Have child 5-11 | Have child 12-17 | Have child 18+ | 18-34 years | 35-49 years | 50-64 years | 65+ years | Disability | First Nations# | LOTE | East Ward | Central Ward | West Ward |
|-------|------------|---------------|------|--------|-------------|-------------------|--------------------|---------------------|-------------------|-------------|-------------|-------------|-----------|------------|----------------|------|-----------|--------------|-----------|
| 59 | 58 | 66 | 55 | 63 | 62 | 51 | 56 | 56 | 58 | 59 | 53 | 59 | 66 | 58 | 49 | 52 | 59 | 62 | 56 |

Q. How would you rate performance in the following areas?

Base: All respondents excludes 'unsure' and 'no response' (n = 469).

VerSionitin/eVersion/Datex 22/03/2023 od + okay # Small sample size (<20 respondents)

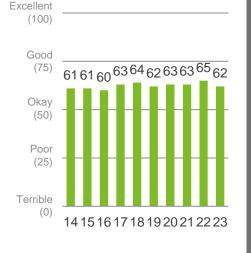


Community development

Opportunities to be included and connected to your community



Trend Analysis Performance Index Score



MARKYT **Industry Standards**

Performance Index Score



Variances across the community

Performance Index Score

| Total | Home owner | Renting/other | Male | Female | No children | Have child 0-4 | Have child 5-11 | Have child 12-17 | Have child 18+ | 18-34 years | 35-49 years | 50-64 years | 65+ years | Disability | First Nations# | LOTE | East Ward | Central Ward | West Ward |
|-------|------------|---------------|------|--------|-------------|-------------------|--------------------|---------------------|-------------------|-------------|-------------|-------------|-----------|------------|----------------|------|-----------|--------------|-----------|
| 62 | 61 | 63 | 59 | 65 | 64 | 60 | 61 | 59 | 58 | 59 | 59 | 62 | 68 | 59 | 47 | 58 | 62 | 65 | 59 |

Q. How would you rate performance in the following areas?

Base: All respondents excludes 'unsure' and 'no response' (n = 629).

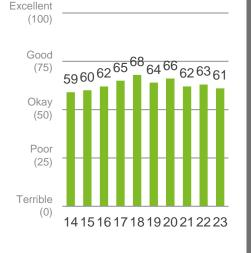
Versionitin/eversion_Date: 22/03/2023 od + okay # Small sample size (<20 respondents)



Youth services and facilities

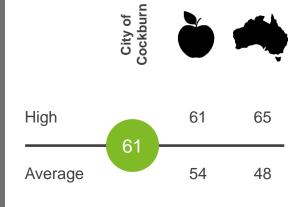


Trend Analysis Performance Index Score



MARKŸT **Industry Standards**

Performance Index Score



Variances across the community

Performance Index Score

| Total | Home owner | Renting/other | Male | Female | No children | Have child 0-4 | Have child 5-11 | Have child 12-17 | Have child 18+ | 18-34 years | 35-49 years | 50-64 years | 65+ years | Disability | First Nations# | LOTE | East Ward | Central Ward | West Ward |
|-------|------------|---------------|------|--------|-------------|-------------------|--------------------|---------------------|-------------------|-------------|-------------|-------------|-----------|------------|----------------|------|-----------|--------------|-----------|
| 61 | 60 | 67 | 56 | 66 | 64 | 60 | 57 | 52 | 59 | 62 | 58 | 62 | 66 | 59 | 43 | 58 | 64 | 64 | 56 |

Q. How would you rate performance in the following areas?

Document SeriD: 11409064 excludes 'unsure' and 'no response' (n = 459).

VerSionitin/eVersiongDatex 22/03/2023 od + okay # Small sample size (<20 respondents)

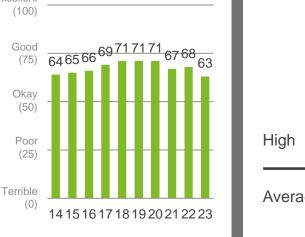


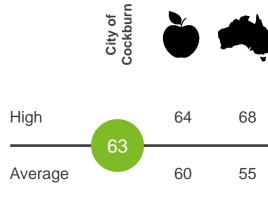
Family and children's services and facilities





MARKYT **Industry Standards**





Variances across the community

Performance Index Score

| Total | Home owner | Renting/other | Male | Female | No children | Have child 0-4 | Have child 5-11 | Have child 12-17 | Have child 18+ | 18-34 years | 35-49 years | 50-64 years | 65+ years | Disability | First Nations# | LOTE | East Ward | Central Ward | West Ward |
|-------|------------|---------------|------|--------|-------------|-------------------|--------------------|---------------------|-------------------|-------------|-------------|-------------|-----------|------------|----------------|------|-----------|--------------|-----------|
| 63 | 63 | 65 | 59 | 67 | 66 | 63 | 61 | 56 | 61 | 64 | 61 | 62 | 69 | 59 | 48 | 58 | 64 | 67 | 60 |

Q. How would you rate performance in the following areas?

Document SerID: 11409064 excludes 'unsure' and 'no response' (n = 481).

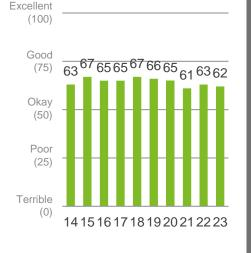
Versioniti/e/erstongDatex 22/03/2023 od + okay # Small sample size (<20 respondents)



Seniors' care, services and facilities



Trend Analysis Performance Index Score



MARKYT **Industry Standards**

Performance Index Score



Variances across the community

Performance Index Score

| Total | Home owner | Renting/other | Male | Female | No children | Have child 0-4 | Have child 5-11 | Have child 12-17 | Have child 18+ | 18-34 years | 35-49 years | 50-64 years | 65+ years | Disability | First Nations# | LOTE | East Ward | Central Ward | West Ward |
|-------|------------|---------------|------|--------|-------------|-------------------|--------------------|---------------------|-------------------|-------------|-------------|-------------|-----------|------------|----------------|------|-----------|--------------|-----------|
| 62 | 61 | 63 | 58 | 66 | 66 | 52 | 58 | 57 | 61 | 55 | 57 | 66 | 69 | 58 | 50 | 54 | 60 | 65 | 62 |

Q. How would you rate performance in the following areas?

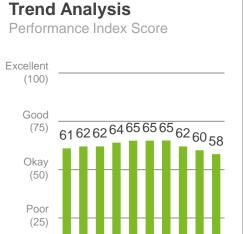
Document Set ID: 11409064 excludes 'unsure' and 'no response' (n = 393).

VerSionitive/PersiongDatex 22/03/2023 od + okay # Small sample size (<20 respondents)



Disability access and inclusion





14 15 16 17 18 19 20 21 22 23

MARKYT **Industry Standards**

Performance Index Score



Variances across the community

Performance Index Score

| Total | Home owner | Renting/other | Male | Female | No children | Have child 0-4 | Have child 5-11 | Have child 12-17 | Have child 18+ | 18-34 years | 35-49 years | 50-64 years | 65+ years | Disability | First Nations# | LOTE | East Ward | Central Ward | West Ward |
|-------|------------|---------------|------|--------|-------------|-------------------|--------------------|---------------------|-------------------|-------------|-------------|-------------|-----------|------------|----------------|------|-----------|--------------|-----------|
| 58 | 58 | 58 | 56 | 61 | 60 | 56 | 55 | 53 | 61 | 53 | 55 | 63 | 65 | 53 | 40 | 56 | 57 | 63 | 57 |

Terrible

(0)

Q. How would you rate performance in the following areas?

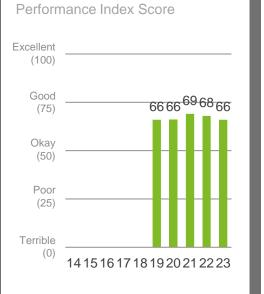
Document SerID: 11409064 excludes 'unsure' and 'no response' (n = 366).

VerSionitin/eVersiongDatex 22/03/2023 od + okay # Small sample size (<20 respondents)



Recognition and respect for First Nations peoples, cultures and heritage

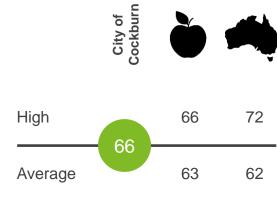




Trend Analysis

MARKŸT **Industry Standards**

Performance Index Score



Variances across the community

Performance Index Score

| Total | Home owner | Renting/other | Male | Female | No children | Have child 0-4 | Have child 5-11 | Have child 12-17 | Have child 18+ | 18-34 years | 35-49 years | 50-64 years | 65+ years | Disability | First Nations# | LOTE | East Ward | Central Ward | West Ward |
|-------|------------|---------------|------|--------|-------------|-------------------|--------------------|---------------------|-------------------|-------------|-------------|-------------|-----------|------------|----------------|------|-----------|--------------|-----------|
| 66 | 67 | 55 | 66 | 67 | 67 | 67 | 68 | 66 | 63 | 62 | 64 | 69 | 71 | 62 | 52 | 58 | 66 | 70 | 63 |

Q. How would you rate performance in the following areas?

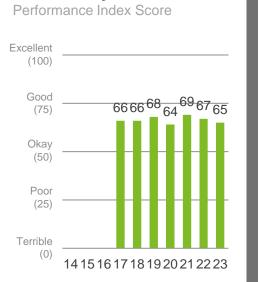
Base: All respondents excludes 'unsure' and 'no response' (n = 475).

VerSionitil/,eVersion_Datex 22/03/2023 od + okay # Small sample size (<20 respondents)



Multiculturalism and racial harmony

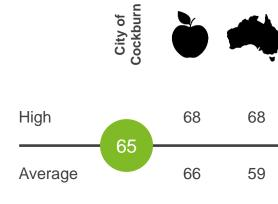




Trend Analysis

MARKYT **Industry Standards**

Performance Index Score



Variances across the community

Performance Index Score

| Total | Home owner | Renting/other | Male | Female | No children | Have child 0-4 | Have child 5-11 | Have child 12-17 | Have child 18+ | 18-34 years | 35-49 years | 50-64 years | 65+ years | Disability | First Nations# | LOTE | East Ward | Central Ward | West Ward |
|-------|------------|---------------|------|--------|-------------|-------------------|--------------------|---------------------|-------------------|-------------|-------------|-------------|-----------|------------|----------------|------|-----------|--------------|-----------|
| 65 | 66 | 62 | 65 | 66 | 66 | 69 | 67 | 64 | 58 | 64 | 65 | 63 | 70 | 65 | 43 | 60 | 66 | 67 | 63 |

Q. How would you rate performance in the following areas?

Document Set ID: 11409064 excludes 'unsure' and 'no response' (n = 513).

Versionitin/eVersiongDatex.22/03/2023 od + okay # Small sample size (<20 respondents)

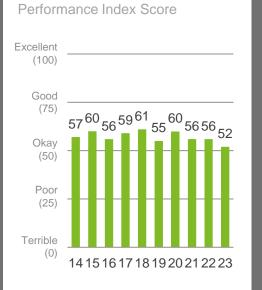


Community wellbeing

Document Set ID: 11409064 Version: 1, Version Date: 22/03/2023

Community safety, security and crime prevention

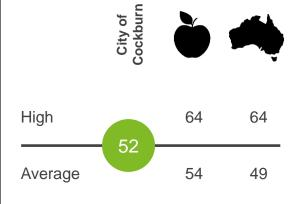




Trend Analysis

MARKYT **Industry Standards**

Performance Index Score



Variances across the community

Performance Index Score

| Total | Home owner | Renting/other | Male | Female | No children | Have child 0-4 | Have child 5-11 | Have child 12-17 | Have child 18+ | 18-34 years | 35-49 years | 50-64 years | 65+ years | Disability | First Nations# | LOTE | East Ward | Central Ward | West Ward |
|-------|------------|---------------|------|--------|-------------|-------------------|--------------------|---------------------|-------------------|-------------|-------------|-------------|-----------|------------|----------------|------|-----------|--------------|-----------|
| 52 | 51 | 58 | 49 | 55 | 52 | 49 | 48 | 51 | 51 | 51 | 51 | 50 | 59 | 50 | 30 | 44 | 57 | 48 | 49 |

Q. How would you rate performance in the following areas?

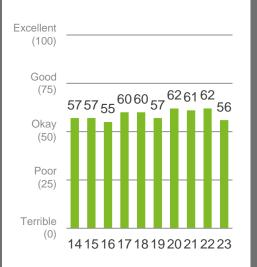
Base: All respondents excludes 'unsure' and 'no response' (n = 708).

VerSionitil/eVersiongDatex 22/03/2023 od + okay # Small sample size (<20 respondents)



Community safety patrols (CoSafe)





Trend Analysis

Performance Index Score

MARKYT **Industry Standards**

Performance Index Score



Variances across the community

Performance Index Score

| Total | Home owner | Renting/other | Male | Female | No children | Have child 0-4 | Have child 5-11 | Have child 12-17 | Have child 18+ | 18-34 years | 35-49 years | 50-64 years | 65+ years | Disability | First Nations# | LOTE | East Ward | Central Ward | West Ward |
|-------|------------|---------------|------|--------|-------------|-------------------|--------------------|---------------------|-------------------|-------------|-------------|-------------|-----------|------------|----------------|------|-----------|--------------|-----------|
| 56 | 55 | 61 | 53 | 59 | 56 | 58 | 58 | 57 | 53 | 55 | 56 | 54 | 60 | 58 | 40 | 49 | 60 | 53 | 54 |

Q. How would you rate performance in the following areas?

Document Set D: 11409064 cicket of the set o

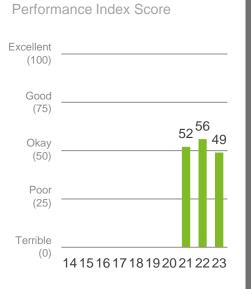
VerSionitin, eVersiongDatex 22/03/2023 od + okay # Small sample size (<20 respondents)



CCTV cameras

in public open spaces, parks and City facilities





Trend Analysis

MARKYT **Industry Standards**

High Average

Variances across the community

Performance Index Score

| Total | Home owner | Renting/other | Male | Female | No children | Have child 0-4 | Have child 5-11 | Have child 12-17 | Have child 18+ | 18-34 years | 35-49 years | 50-64 years | 65+ years | Disability | First Nations# | LOTE | East Ward | Central Ward | West Ward |
|-------|------------|---------------|------|--------|-------------|-------------------|--------------------|---------------------|-------------------|-------------|-------------|-------------|-----------|------------|----------------|------|-----------|--------------|-----------|
| 49 | 49 | 55 | 47 | 52 | 51 | 44 | 49 | 49 | 48 | 46 | 48 | 50 | 56 | 49 | 37 | 45 | 52 | 50 | 47 |

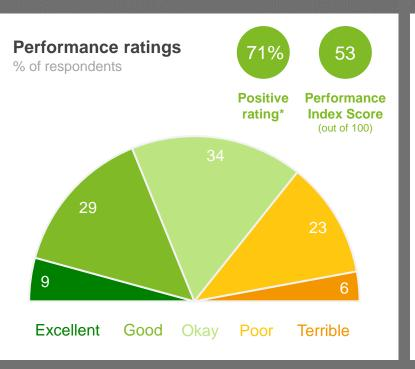
Q. How would you rate performance in the following areas?

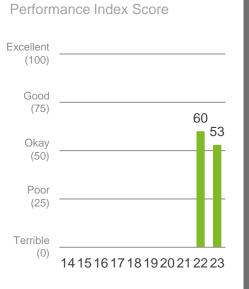
Document SeriD: 11409064 excludes 'unsure' and 'no response' (n = 543).

Versionitil/eVersion@Datex 22/03/2023 od + okay # Small sample size (<20 respondents)



Community safety response by WA Police





Trend Analysis

MARKYT Industry Standards

High NA NA Average NA NA

Variances across the community

Performance Index Score

| Total | Home owner | Renting/other | Male | Female | No children | Have child 0-4 | Have child 5-11 | Have child 12-17 | Have child 18+ | 18-34 years | 35-49 years | 50-64 years | 65+ years | Disability | First Nations# | LOTE | East Ward | Central Ward | West Ward |
|-------|------------|---------------|------|--------|-------------|-------------------|--------------------|---------------------|-------------------|-------------|-------------|-------------|-----------|------------|----------------|------|-----------|--------------|-----------|
| 53 | 52 | 61 | 50 | 57 | 55 | 51 | 51 | 52 | 52 | 57 | 49 | 49 | 58 | 54 | 48 | 52 | 55 | 56 | 48 |

Q. How would you rate performance in the following areas?

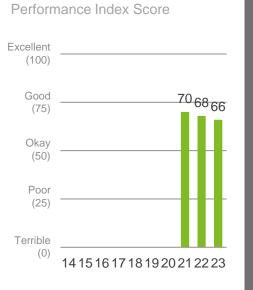
Document SeriD: 11409064 excludes 'unsure' and 'no response' (n = 512).

VerSionitin/eVersiongDatex 22/03/2023 od + okay # Small sample size (<20 respondents)



Access to health and community services

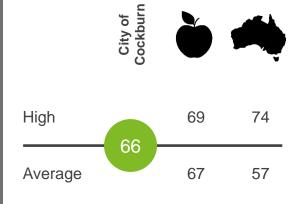




Trend Analysis

MARKYT **Industry Standards**

Performance Index Score



Variances across the community

Performance Index Score

| Total | Home owner | Renting/other | Male | Female | No children | Have child 0-4 | Have child 5-11 | Have child 12-17 | Have child 18+ | 18-34 years | 35-49 years | 50-64 years | 65+ years | Disability | First Nations# | LOTE | East Ward | Central Ward | West Ward |
|-------|------------|---------------|------|--------|-------------|-------------------|--------------------|---------------------|-------------------|-------------|-------------|-------------|-----------|------------|----------------|------|-----------|--------------|-----------|
| 66 | 65 | 70 | 64 | 67 | 67 | 64 | 65 | 61 | 63 | 67 | 64 | 63 | 70 | 61 | 48 | 59 | 68 | 69 | 61 |

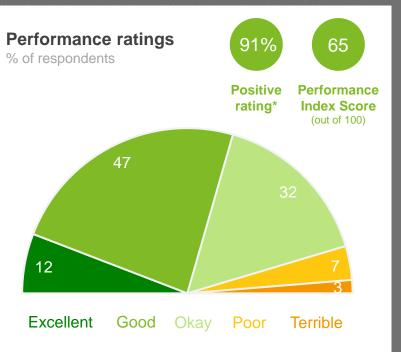
Q. How would you rate performance in the following areas?

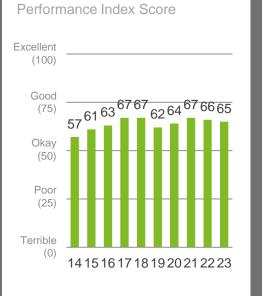
Base: All respondents excludes 'unsure' and 'no response' (n = 655).

VerSionitin/eVersiongDatex 22/03/2023 od + okay # Small sample size (<20 respondents)



Community buildings and halls

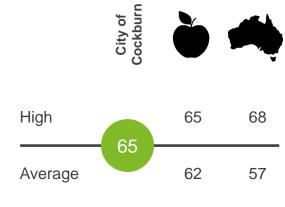




Trend Analysis

MARKYT **Industry Standards**

Performance Index Score



Variances across the community

Performance Index Score

| Total | Home owner | Renting/other | Male | Female | No children | Have child 0-4 | Have child 5-11 | Have child 12-17 | Have child 18+ | 18-34 years | 35-49 years | 50-64 years | 65+ years | Disability | First Nations# | LOTE | East Ward | Central Ward | West Ward |
|-------|------------|---------------|------|--------|-------------|-------------------|--------------------|---------------------|-------------------|-------------|-------------|-------------|-----------|------------|----------------|------|-----------|--------------|-----------|
| 65 | 65 | 65 | 64 | 66 | 68 | 58 | 62 | 62 | 63 | 66 | 61 | 64 | 69 | 62 | 55 | 58 | 66 | 69 | 61 |

Q. How would you rate performance in the following areas?

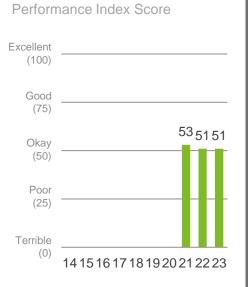
Base: All respondents excludes 'unsure' and 'no response' (n = 635).

Versionitin/eversion_Datex 22/03/2023 od + okay # Small sample size (<20 respondents)



Public toilets





Trend Analysis

MARKYT Industry Standards

High NA 66 Average NA 55

Variances across the community

Performance Index Score

| Total | Home owner | Renting/other | Male | Female | No children | Have child 0-4 | Have child 5-11 | Have child 12-17 | Have child 18+ | 18-34 years | 35-49 years | 50-64 years | 65+ years | Disability | First Nations# | LOTE | East Ward | Central Ward | West Ward |
|-------|------------|---------------|------|--------|-------------|-------------------|--------------------|---------------------|-------------------|-------------|-------------|-------------|-----------|------------|----------------|------|-----------|--------------|-----------|
| 51 | 50 | 54 | 51 | 51 | 53 | 47 | 52 | 47 | 49 | 51 | 50 | 49 | 55 | 52 | 35 | 49 | 51 | 53 | 50 |

Q. How would you rate performance in the following areas?

Document Set 10: 11409064 excludes 'unsure' and 'no response' (n = 620).

Versionitin/eversion_Date: 22/03/2023 od + okay # Small sample size (<20 respondents)



Sport and recreation facilities and services

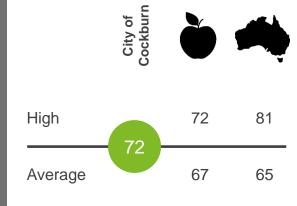




Trend Analysis

MARKYT **Industry Standards**

Performance Index Score



Variances across the community

Performance Index Score

| Total | Home owner | Renting/other | Male | Female | No children | Have child 0-4 | Have child 5-11 | Have child 12-17 | Have child 18+ | 18-34 years | 35-49 years | 50-64 years | 65+ years | Disability | First Nations# | LOTE | East Ward | Central Ward | West Ward |
|-------|------------|---------------|------|--------|-------------|-------------------|--------------------|---------------------|-------------------|-------------|-------------|-------------|-----------|------------|----------------|------|-----------|--------------|-----------|
| 72 | 71 | 73 | 70 | 73 | 75 | 67 | 68 | 71 | 70 | 75 | 67 | 71 | 74 | 71 | 68 | 67 | 73 | 73 | 69 |

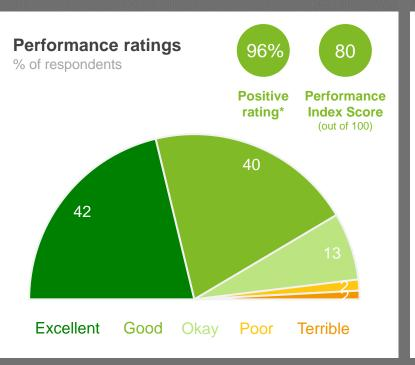
Q. How would you rate performance in the following areas?

Base: All respondents excludes 'unsure' and 'no response' (n = 675).

Versionitit/eVersion_Datex 22/03/2023 od + okay # Small sample size (<20 respondents)



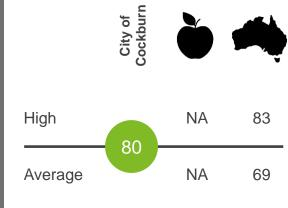
Cockburn Aquatic and Recreation Centre





MARKYT **Industry Standards**

Performance Index Score



Variances across the community

Performance Index Score

| Total | Home owner | Renting/other | Male | Female | No children | Have child 0-4 | Have child 5-11 | Have child 12-17 | Have child 18+ | 18-34 years | 35-49 years | 50-64 years | 65+ years | Disability | First Nations# | LOTE | East Ward | Central Ward | West Ward |
|-------|------------|---------------|------|--------|-------------|-------------------|--------------------|---------------------|-------------------|-------------|-------------|-------------|-----------|------------|----------------|------|-----------|--------------|-----------|
| 80 | 80 | 83 | 77 | 82 | 82 | 81 | 77 | 80 | 78 | 82 | 77 | 80 | 82 | 81 | 74 | 75 | 82 | 80 | 77 |

Q. How would you rate performance in the following areas?

Document SerID: 11409064 excludes 'unsure' and 'no response' (n = 594).

VerSionitive/PersiongDatex 22/03/2023 od + okay # Small sample size (<20 respondents)

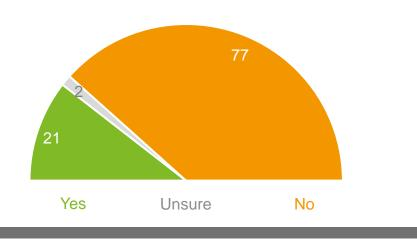


Membership | Cockburn Aquatic and Recreation Centre

Are you a current member at Cockburn ARC?

% of respondents

Trend Analysis % yes





Variances across the community

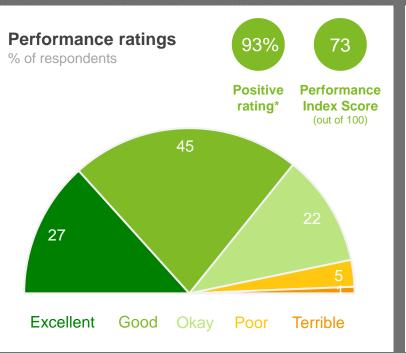
| % yes | | | | | | | | | | | | | | | | | | | |
|-------|------------|---------------|------|--------|-------------|-------------------|--------------------|---------------------|-------------------|-------------|-------------|-------------|-----------|------------|----------------|------|-----------|--------------|-----------|
| Total | Home owner | Renting/other | Male | Female | No children | Have child 0-4 | Have child 5-11 | Have child 12-17 | Have child 18+ | 18-34 years | 35-49 years | 50-64 years | 65+ years | Disability | First Nations# | LOTE | East Ward | Central Ward | West Ward |
| 21 | 20 | 25 | 20 | 22 | 13 | 36 | 31 | 23 | 21 | 27 | 30 | 11 | 10 | 17 | 25 | 40 | 32 | 22 | 9 |

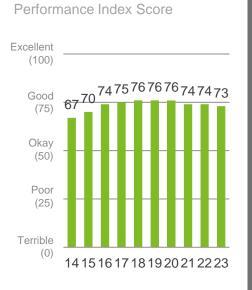
Q. Are you a current member at Cockburn ARC?

Decument Set ID: 11409064 Version: 1, Version Date: 22/03/2023



Playgrounds, parks and reserves





Trend Analysis

MARKYT Industry Standards

High Average

Variances across the community

Performance Index Score

| Total | Home owner | Renting/other | Male | Female | No children | Have child 0-4 | Have child 5-11 | Have child 12-17 | Have child 18+ | 18-34 years | 35-49 years | 50-64 years | 65+ years | Disability | First Nations# | LOTE | East Ward | Central Ward | West Ward |
|-------|------------|---------------|------|--------|-------------|-------------------|--------------------|---------------------|-------------------|-------------|-------------|-------------|-----------|------------|----------------|------|-----------|--------------|-----------|
| 73 | 73 | 71 | 71 | 74 | 76 | 68 | 70 | 73 | 72 | 71 | 71 | 72 | 79 | 75 | 63 | 67 | 74 | 71 | 72 |

Q. How would you rate performance in the following areas?

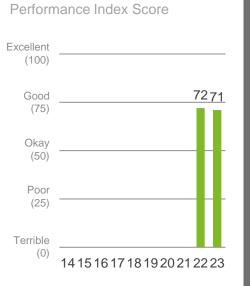
Document Set ID: 11409064 excludes 'unsure' and 'no response' (n = 725).

VerSionitin/eVersiongDatex 22/03/2023 od + okay # Small sample size (<20 respondents)



Coastal and marine facilities





Trend Analysis

MARKYT **Industry Standards**

Performance Index Score



Variances across the community

Performance Index Score

| Total | Home owner | Renting/other | Male | Female | No children | Have child 0-4 | Have child 5-11 | Have child 12-17 | Have child 18+ | 18-34 years | 35-49 years | 50-64 years | 65+ years | Disability | First Nations# | LOTE | East Ward | Central Ward | West Ward |
|-------|------------|---------------|------|--------|-------------|-------------------|--------------------|---------------------|-------------------|-------------|-------------|-------------|-----------|------------|----------------|------|-----------|--------------|-----------|
| 71 | 72 | 65 | 69 | 73 | 74 | 70 | 71 | 70 | 66 | 71 | 71 | 69 | 76 | 71 | 69 | 68 | 71 | 72 | 70 |

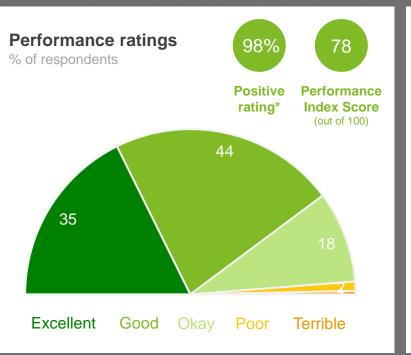
Q. How would you rate performance in the following areas?

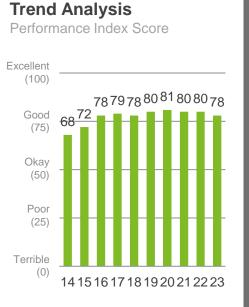
Document Set ID: 11409064 excludes 'unsure' and 'no response' (n = 623).

Versionitin/eVersion/Datex 22/03/2023 od + okay # Small sample size (<20 respondents)

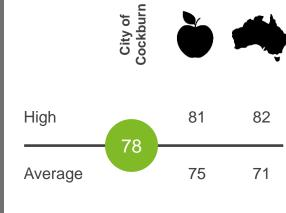


Library services





MARKYT Industry Standards



Variances across the community

Performance Index Score

| Total | Home owner | Renting/other | Male | Female | No children | Have child 0-4 | Have child 5-11 | Have child 12-17 | Have child 18+ | 18-34 years | 35-49 years | 50-64 years | 65+ years | Disability | First Nations# | LOTE | East Ward | Central Ward | West Ward |
|-------|------------|---------------|------|--------|-------------|-------------------|--------------------|---------------------|-------------------|-------------|-------------|-------------|-----------|------------|----------------|------|-----------|--------------|-----------|
| 78 | 78 | 79 | 74 | 82 | 80 | 76 | 78 | 78 | 78 | 77 | 77 | 78 | 82 | 77 | 78 | 76 | 78 | 81 | 76 |

Q. How would you rate performance in the following areas?

Document SeriD: 11409064 excludes 'unsure' and 'no response' (n = 607).

VerSionitin/eVersion/Datex 22/03/2023 od + okay # Small sample size (<20 respondents)

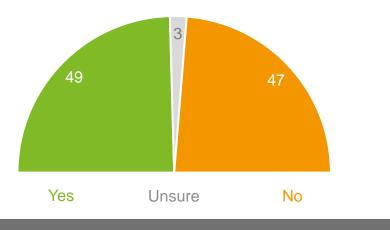


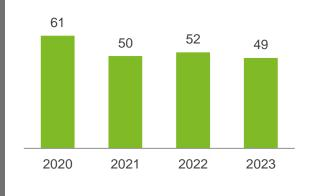
Library membership

Are you a current member at Cockburn Library?

% of respondents

Trend Analysis % yes





Variances across the community

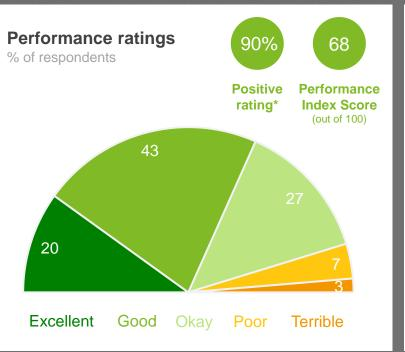
| % yes | ; | | | | | | | | | | | | | | | | | | |
|-------|------------|---------------|------|--------|-------------|-------------------|--------------------|---------------------|-------------------|-------------|-------------|-------------|-----------|------------|----------------|------|-----------|--------------|-----------|
| Total | Home owner | Renting/other | Male | Female | No children | Have child 0-4 | Have child 5-11 | Have child 12-17 | Have child 18+ | 18-34 years | 35-49 years | 50-64 years | 65+ years | Disability | First Nations# | LOTE | East Ward | Central Ward | West Ward |
| 49 | 47 | 68 | 39 | 59 | 46 | 52 | 61 | 66 | 45 | 43 | 53 | 43 | 62 | 56 | 69 | 63 | 49 | 53 | 47 |

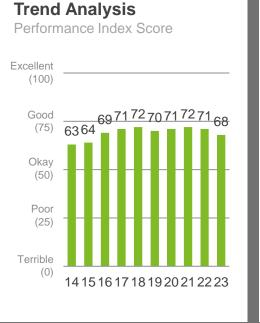
Q. Are you a current member at Cockburn Library?

Document Set ID: 11409064 excludes 'no response' (n = 669). # Small sample size (<20 respondents) Version Date: 22/03/2023

MARKŸT�

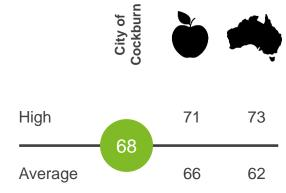
Festivals and events





MARKYT **Industry Standards**

Performance Index Score



Benchmark: Festivals, events, art & cultural activities

Variances across the community

Performance Index Score

| Total | Home owner | Renting/other | Male | Female | No children | Have child 0-4 | Have child 5-11 | Have child 12-17 | Have child 18+ | 18-34 years | 35-49 years | 50-64 years | 65+ years | Disability | First Nations# | LOTE | East Ward | Central Ward | West Ward |
|-------|------------|---------------|------|--------|-------------|-------------------|--------------------|---------------------|-------------------|-------------|-------------|-------------|-----------|------------|----------------|------|-----------|--------------|-----------|
| 68 | 67 | 70 | 64 | 71 | 70 | 65 | 68 | 69 | 67 | 64 | 67 | 71 | 72 | 72 | 63 | 63 | 66 | 71 | 67 |

Q. How would you rate performance in the following areas?

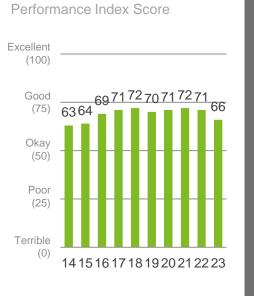
Document SerID: 11409064 excludes 'unsure' and 'no response' (n = 644).

Versionitin/eVersiongDatex.22/03/2023 od + okay # Small sample size (<20 respondents)



Art and cultural activities

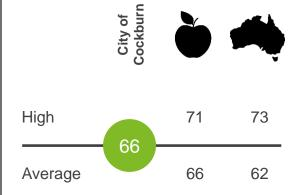




Trend Analysis

MARKYT **Industry Standards**

Performance Index Score



Benchmark: Festivals, events, art & cultural activities

Variances across the community

Performance Index Score

| Total | Home owner | Renting/other | Male | Female | No children | Have child 0-4 | Have child 5-11 | Have child 12-17 | Have child 18+ | 18-34 years | 35-49 years | 50-64 years | 65+ years | Disability | First Nations# | LOTE | East Ward | Central Ward | West Ward |
|-------|------------|---------------|------|--------|-------------|-------------------|--------------------|---------------------|-------------------|-------------|-------------|-------------|-----------|------------|----------------|------|-----------|--------------|-----------|
| 66 | 65 | 68 | 63 | 68 | 69 | 60 | 64 | 68 | 64 | 66 | 63 | 67 | 68 | 66 | 69 | 62 | 65 | 69 | 64 |

Q. How would you rate performance in the following areas?

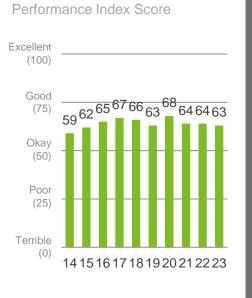
Document Set ID: 11409064 excludes 'unsure' and 'no response' (n = 546).

VerSionitily, eVersion Date: 22/03/2023 od + okay # Small sample size (<20 respondents)



Promotion and preservation of local history and heritage





Trend Analysis

MARKYT Industry Standards

High 68 73



Variances across the community

Performance Index Score

| Total | Home owner | Renting/other | Male | Female | No children | Have child 0-4 | Have child 5-11 | Have child 12-17 | Have child 18+ | 18-34 years | 35-49 years | 50-64 years | 65+ years | Disability | First Nations# | LOTE | East Ward | Central Ward | West Ward |
|-------|------------|---------------|------|--------|-------------|-------------------|--------------------|---------------------|-------------------|-------------|-------------|-------------|-----------|------------|----------------|------|-----------|--------------|-----------|
| 63 | 64 | 58 | 62 | 65 | 66 | 62 | 59 | 59 | 61 | 63 | 59 | 63 | 69 | 64 | 60 | 55 | 60 | 68 | 63 |

Q. How would you rate performance in the following areas?

Base: All respondents excludes 'unsure' and 'no response' (n = 502).

VerSionitil/,eVersion_Datex 22/03/2023 od + okay # Small sample size (<20 respondents)



Local environment

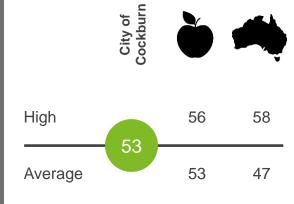
Managing responsible growth and development



Trend Analysis Performance Index Score Excellent (100)Good (75)Okay (50)

MARKYT **Industry Standards** Performance Index Score





Variances across the community

Performance Index Score

| Total | Home owner | Renting/other | Male | Female | No children | Have child 0-4 | Have child 5-11 | Have child 12-17 | Have child 18+ | 18-34 years | 35-49 years | 50-64 years | 65+ years | Disability | First Nations# | LOTE | East Ward | Central Ward | West Ward |
|-------|------------|---------------|------|--------|-------------|-------------------|--------------------|---------------------|-------------------|-------------|-------------|-------------|-----------|------------|----------------|------|-----------|--------------|-----------|
| 53 | 53 | 56 | 54 | 53 | 55 | 46 | 51 | 52 | 48 | 53 | 50 | 52 | 58 | 50 | 43 | 53 | 56 | 55 | 49 |

Q. How would you rate performance in the following areas?

Base: All respondents excludes 'unsure' and 'no response' (n = 628).

Versionitin/eVersion/Datex 22/03/2023 od + okay # Small sample size (<20 respondents)

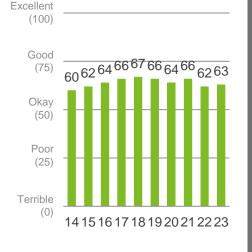


Conservation and environmental management

(nature reserves, coastline, wetlands, etc)



Trend Analysis Performance Index Score



MARKYT **Industry Standards**

Performance Index Score



Variances across the community

Performance Index Score

| Total | Home owner | Renting/other | Male | Female | No children | Have child 0-4 | Have child 5-11 | Have child 12-17 | Have child 18+ | 18-34 years | 35-49 years | 50-64 years | 65+ years | Disability | First Nations# | LOTE | East Ward | Central Ward | West Ward |
|-------|------------|---------------|------|--------|-------------|-------------------|--------------------|---------------------|-------------------|-------------|-------------|-------------|-----------|------------|----------------|------|-----------|--------------|-----------|
| 63 | 62 | 63 | 61 | 65 | 65 | 59 | 63 | 59 | 56 | 66 | 61 | 57 | 66 | 60 | 64 | 60 | 62 | 69 | 60 |

Q. How would you rate performance in the following areas?

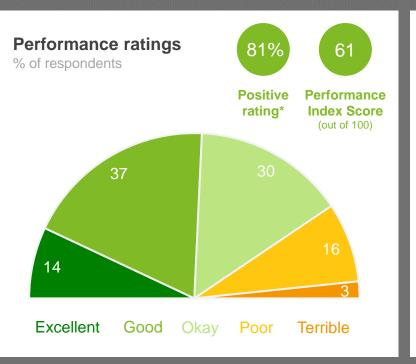
Base: All respondents excludes 'unsure' and 'no response' (n = 638).

VerSionitin/eVersiongDatex 22/03/2023 od + okay # Small sample size (<20 respondents)



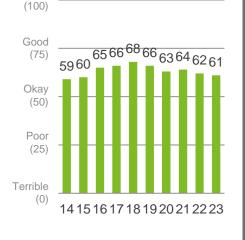
Efforts to promote and adopt sustainable practices

(waste, water and energy reduction)

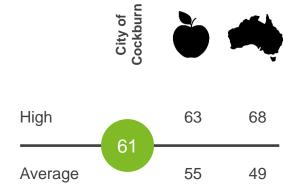




Excellent



MARKYT Industry Standards



Benchmark: Efforts to promote and adopt sustainable practices to combat climate change

Variances across the community

Performance Index Score

| Total | Home owner | Renting/other | Male | Female | No children | Have child 0-4 | Have child 5-11 | Have child 12-17 | Have child 18+ | 18-34 years | 35-49 years | 50-64 years | 65+ years | Disability | First Nations# | LOTE | East Ward | Central Ward | West Ward |
|-------|------------|---------------|------|--------|-------------|-------------------|--------------------|---------------------|-------------------|-------------|-------------|-------------|-----------|------------|----------------|------|-----------|--------------|-----------|
| 61 | 61 | 61 | 59 | 63 | 62 | 59 | 60 | 61 | 58 | 62 | 59 | 57 | 66 | 64 | 71 | 56 | 61 | 62 | 60 |

Q. How would you rate performance in the following areas?

Base: All respondents excludes 'unsure' and 'no response' (n = 622).

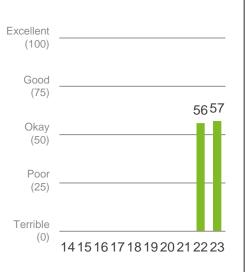
Versionitin/eVersiongDatex 22/03/2023 od + okay # Small sample size (<20 respondents)



Efforts to address climate change

(coastal adaptation/renewable energy/emission reduction)

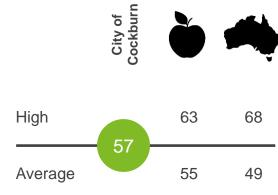




Trend Analysis

Performance Index Score

MARKYT Industry Standards Performance Index Score



Benchmark: Efforts to promote and adopt sustainable practices to combat climate change

Variances across the community

Performance Index Score

| Total | Home owner | Renting/other | Male | Female | No children | Have child 0-4 | Have child 5-11 | Have child 12-17 | Have child 18+ | 18-34 years | 35-49 years | 50-64 years | 65+ years | Disability | First Nations# | LOTE | East Ward | Central Ward | West Ward |
|-------|------------|---------------|------|--------|-------------|-------------------|--------------------|---------------------|-------------------|-------------|-------------|-------------|-----------|------------|----------------|------|-----------|--------------|-----------|
| 57 | 57 | 57 | 56 | 59 | 59 | 53 | 58 | 55 | 55 | 57 | 53 | 56 | 63 | 58 | 62 | 53 | 57 | 59 | 56 |

Q. How would you rate performance in the following areas?

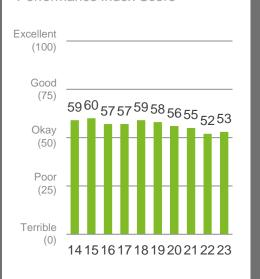
Base: All respondents excludes 'unsure' and 'no response' (n = 522).

VerSionitily,eVersiongDatex 22/03/2023 od + okay # Small sample size (<20 respondents)



Streetscapes, trees and verges





Trend Analysis

Performance Index Score

MARKYT **Industry Standards**

Performance Index Score



Variances across the community

Performance Index Score

| Total | Home owner | Renting/other | Male | Female | No children | Have child 0-4 | Have child 5-11 | Have child 12-17 | Have child 18+ | 18-34 years | 35-49 years | 50-64 years | 65+ years | Disability | First Nations# | LOTE | East Ward | Central Ward | West Ward |
|-------|------------|---------------|------|--------|-------------|-------------------|--------------------|---------------------|-------------------|-------------|-------------|-------------|-----------|------------|----------------|------|-----------|--------------|-----------|
| 53 | 52 | 59 | 51 | 54 | 54 | 48 | 51 | 50 | 49 | 53 | 50 | 50 | 60 | 52 | 46 | 53 | 56 | 52 | 50 |

Q. How would you rate performance in the following areas?

Document Set D: 11409064 xcludes 'unsure' and 'no response' (n = 707).

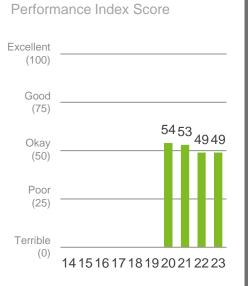
VerSionitin/eVersiongDatex 22/03/2023 od + okay # Small sample size (<20 respondents)



Tree planting program

number and type of trees being planted in your neighbourhood





Trend Analysis

MARKYT **Industry Standards**

Performance Index Score



Variances across the community

Performance Index Score

| Total | Home owner | Renting/other | Male | Female | No children | Have child 0-4 | Have child 5-11 | Have child 12-17 | Have child 18+ | 18-34 years | 35-49 years | 50-64 years | 65+ years | Disability | First Nations# | LOTE | East Ward | Central Ward | West Ward |
|-------|------------|---------------|------|--------|-------------|-------------------|--------------------|---------------------|-------------------|-------------|-------------|-------------|-----------|------------|----------------|------|-----------|--------------|-----------|
| 49 | 49 | 56 | 47 | 52 | 53 | 44 | 45 | 48 | 43 | 52 | 46 | 46 | 56 | 51 | 56 | 45 | 50 | 50 | 49 |

Q. How would you rate performance in the following areas?

Base: All respondents excludes 'unsure' and 'no response' (n = 630).

VerSionitin/eVersiongDatex 22/03/2023 od + okay # Small sample size (<20 respondents)



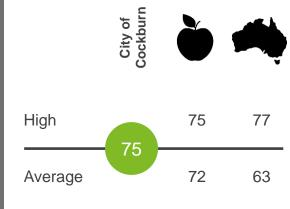
Kerbside bin collection services





MARKYT **Industry Standards**

Performance Index Score



Benchmark: Waste management services

Variances across the community

Performance Index Score

| Total | Home owner | Renting/other | Male | Female | No children | Have child 0-4 | Have child 5-11 | Have child 12-17 | Have child 18+ | 18-34 years | 35-49 years | 50-64 years | 65+ years | Disability | First Nations# | LOTE | East Ward | Central Ward | West Ward |
|-------|------------|---------------|------|--------|-------------|-------------------|--------------------|---------------------|-------------------|-------------|-------------|-------------|-----------|------------|----------------|------|-----------|--------------|-----------|
| 75 | 75 | 76 | 74 | 76 | 77 | 72 | 77 | 74 | 71 | 77 | 72 | 73 | 81 | 74 | 69 | 67 | 74 | 76 | 76 |

Q. How would you rate performance in the following areas?

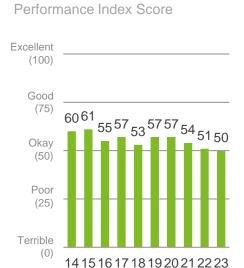
Document SerID: 11409064 excludes 'unsure' and 'no response' (n = 720).

VerSionitin/eVersiongDatex 22/03/2023 od + okay # Small sample size (<20 respondents)



Issues relating to noise, dust and odour

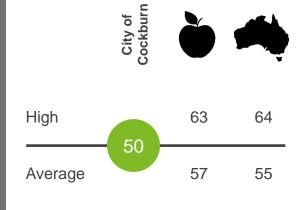




Trend Analysis

MARKYT **Industry Standards**

Performance Index Score



Variances across the community

Performance Index Score

| Total | Home owner | Renting/other | Male | Female | No children | Have child 0-4 | Have child 5-11 | Have child 12-17 | Have child 18+ | 18-34 years | 35-49 years | 50-64 years | 65+ years | Disability | First Nations# | LOTE | East Ward | Central Ward | West Ward |
|-------|------------|---------------|------|--------|-------------|-------------------|--------------------|---------------------|-------------------|-------------|-------------|-------------|-----------|------------|----------------|------|-----------|--------------|-----------|
| 50 | 49 | 59 | 47 | 54 | 53 | 43 | 47 | 47 | 52 | 52 | 47 | 49 | 56 | 48 | 50 | 46 | 57 | 43 | 49 |

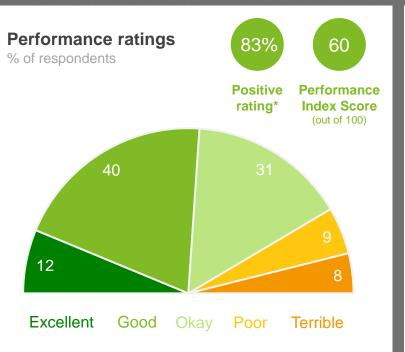
Q. How would you rate performance in the following areas?

Base: All respondents excludes 'unsure' and 'no response' (n = 575).

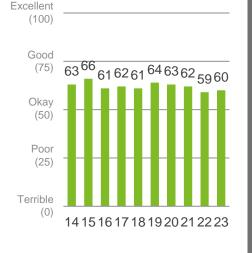
Versionitin/eversion_Datex 22/03/2023 od + okay # Small sample size (<20 respondents)



Animal management (dogs and cats)



Trend Analysis Performance Index Score



MARKŸT **Industry Standards**

Performance Index Score



Variances across the community

Performance Index Score

| Total | Home owner | Renting/other | Male | Female | No children | Have child 0-4 | Have child 5-11 | Have child 12-17 | Have child 18+ | 18-34 years | 35-49 years | 50-64 years | 65+ years | Disability | First Nations# | LOTE | East Ward | Central Ward | West Ward |
|-------|------------|---------------|------|--------|-------------|-------------------|--------------------|---------------------|-------------------|-------------|-------------|-------------|-----------|------------|----------------|------|-----------|--------------|-----------|
| 60 | 59 | 67 | 57 | 63 | 61 | 57 | 58 | 61 | 57 | 65 | 57 | 58 | 59 | 59 | 60 | 55 | 59 | 61 | 60 |

Q. How would you rate performance in the following areas?

Document Set ID: 11409064 excludes 'unsure' and 'no response' (n = 588).

Versionitin/eversion_Datex 22/03/2023 od + okay # Small sample size (<20 respondents)



Moving around

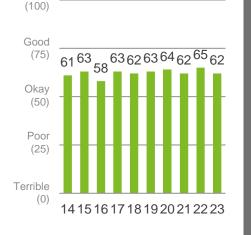
Document Set ID: 11409064 Version: 1, Version Date: 22/03/2023

Maintenance of local roads

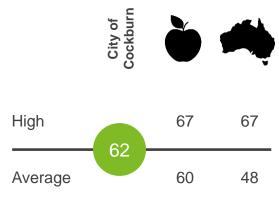




Excellent



MARKYT Industry Standards



Variances across the community

Performance Index Score

| Total | Home owner | Renting/other | Male | Female | No children | Have child 0-4 | Have child 5-11 | Have child 12-17 | Have child 18+ | 18-34 years | 35-49 years | 50-64 years | 65+ years | Disability | First Nations# | LOTE | East Ward | Central Ward | West Ward |
|-------|------------|---------------|------|--------|-------------|-------------------|--------------------|---------------------|-------------------|-------------|-------------|-------------|-----------|------------|----------------|------|-----------|--------------|-----------|
| 62 | 62 | 64 | 61 | 63 | 63 | 60 | 60 | 63 | 60 | 65 | 60 | 58 | 66 | 64 | 56 | 60 | 65 | 63 | 58 |

Q. How would you rate performance in the following areas?

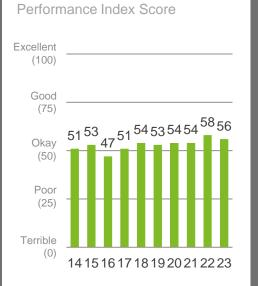
Document SerID: 11409064 excludes 'unsure' and 'no response' (n = 711).

Versionitin/eVersiongDatex 22/03/2023 od + okay # Small sample size (<20 respondents)



Traffic management on local roads





Trend Analysis

MARKYT **Industry Standards**

Performance Index Score



Variances across the community

Performance Index Score

| Total | Home owner | Renting/other | Male | Female | No children | Have child 0-4 | Have child 5-11 | Have child 12-17 | Have child 18+ | 18-34 years | 35-49 years | 50-64 years | 65+ years | Disability | First Nations# | LOTE | East Ward | Central Ward | West Ward |
|-------|------------|---------------|------|--------|-------------|-------------------|--------------------|---------------------|-------------------|-------------|-------------|-------------|-----------|------------|----------------|------|-----------|--------------|-----------|
| 56 | 55 | 60 | 55 | 58 | 55 | 56 | 55 | 57 | 54 | 58 | 54 | 52 | 61 | 57 | 41 | 54 | 59 | 57 | 52 |

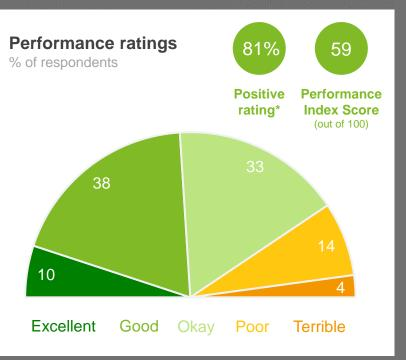
Q. How would you rate performance in the following areas?

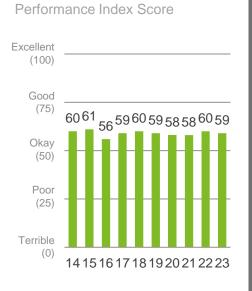
Document Ser ID: 11409064 excludes 'unsure' and 'no response' (n = 709).

VerSionitin/eVersiongDatex 22/03/2023 od + okay # Small sample size (<20 respondents)



Footpaths and cycleways





Trend Analysis

MARKYT **Industry Standards**

Performance Index Score



Variances across the community

Performance Index Score

| Total | Home owner | Renting/other | Male | Female | No children | Have child 0-4 | Have child 5-11 | Have child 12-17 | Have child 18+ | 18-34 years | 35-49 years | 50-64 years | 65+ years | Disability | First Nations# | LOTE | East Ward | Central Ward | West Ward |
|-------|------------|---------------|------|--------|-------------|-------------------|--------------------|---------------------|-------------------|-------------|-------------|-------------|-----------|------------|----------------|------|-----------|--------------|-----------|
| 59 | 59 | 60 | 60 | 58 | 61 | 53 | 56 | 60 | 55 | 60 | 56 | 57 | 63 | 59 | 55 | 57 | 60 | 63 | 55 |

Q. How would you rate performance in the following areas?

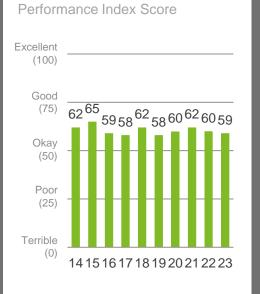
Document Set D: 11409064 xcludes 'unsure' and 'no response' (n = 707).

VerSionitil/,eVersion_Datex 22/03/2023 od + okay # Small sample size (<20 respondents)



Lighting of streets and public places

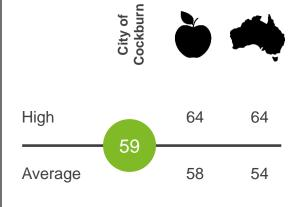




Trend Analysis

MARKYT **Industry Standards**

Performance Index Score



Variances across the community

Performance Index Score

| Total | Home owner | Renting/other | Male | Female | No children | Have child 0-4 | Have child 5-11 | Have child 12-17 | Have child 18+ | 18-34 years | 35-49 years | 50-64 years | 65+ years | Disability | First Nations# | LOTE | East Ward | Central Ward | West Ward |
|-------|------------|---------------|------|--------|-------------|-------------------|--------------------|---------------------|-------------------|-------------|-------------|-------------|-----------|------------|----------------|------|-----------|--------------|-----------|
| 59 | 59 | 61 | 59 | 59 | 61 | 58 | 59 | 59 | 56 | 62 | 55 | 57 | 65 | 61 | 55 | 51 | 61 | 60 | 57 |

Q. How would you rate performance in the following areas?

Document Set ID: 11409064 cludes 'unsure' and 'no response' (n = 702).

VerSionitin, eVersiongDatex 22/03/2023 od + okay # Small sample size (<20 respondents)

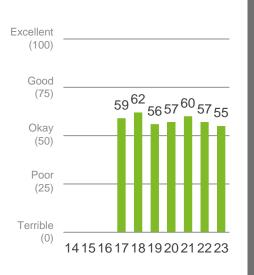




Document Set ID: 11409064 Version: 1, Version Date: 22/03/2023

Economic development and job creation





Trend Analysis

Performance Index Score

MARKYT **Industry Standards**

Performance Index Score



Variances across the community

Performance Index Score

| Total | Home owner | Renting/other | Male | Female | No children | Have child 0-4 | Have child 5-11 | Have child 12-17 | Have child 18+ | 18-34 years | 35-49 years | 50-64 years | 65+ years | Disability | First Nations# | LOTE | East Ward | Central Ward | West Ward |
|-------|------------|---------------|------|--------|-------------|-------------------|--------------------|---------------------|-------------------|-------------|-------------|-------------|-----------|------------|----------------|------|-----------|--------------|-----------|
| 55 | 55 | 60 | 52 | 59 | 57 | 53 | 55 | 53 | 51 | 55 | 54 | 55 | 62 | 54 | 51 | 54 | 56 | 58 | 52 |

Q. How would you rate performance in the following areas?

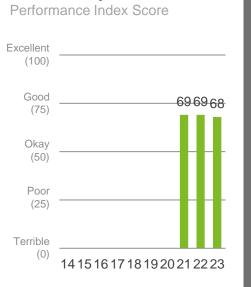
Document Set ID: 11409064 excludes 'unsure' and 'no response' (n = 365).

VerSionitin/eVersiongDatex 22/03/2023 od + okay # Small sample size (<20 respondents)



Place to visit





Trend Analysis

MARKYT Industry Standards



Variances across the community

Performance Index Score

| Total | Home owner | Renting/other | Male | Female | No children | Have child 0-4 | Have child 5-11 | Have child 12-17 | Have child 18+ | 18-34 years | 35-49 years | 50-64 years | 65+ years | Disability | First Nations# | LOTE | East Ward | Central Ward | West Ward |
|-------|------------|---------------|------|--------|-------------|-------------------|--------------------|---------------------|-------------------|-------------|-------------|-------------|-----------|------------|----------------|------|-----------|--------------|-----------|
| 68 | 68 | 71 | 67 | 70 | 69 | 64 | 67 | 70 | 67 | 65 | 67 | 70 | 74 | 68 | 57 | 64 | 68 | 66 | 70 |

Q. How would you rate performance in the following areas?

Document Ser ID: 11409064 excludes 'unsure' and 'no response' (n = 783).

Versionitin/eVersion/Datex 22/03/2023 od + okay # Small sample size (<20 respondents)

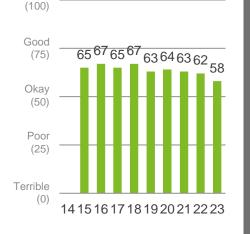


Cockburn Central development and activation



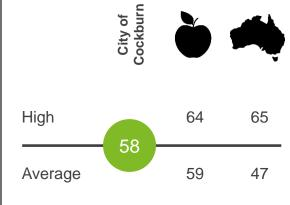


Excellent



MARKYT **Industry Standards**

Performance Index Score



Variances across the community

Performance Index Score

| Total | Home owner | Renting/other | Male | Female | No children | Have child 0-4 | Have child 5-11 | Have child 12-17 | Have child 18+ | 18-34 years | 35-49 years | 50-64 years | 65+ years | Disability | First Nations# | LOTE | East Ward | Central Ward | West Ward |
|-------|------------|---------------|------|--------|-------------|-------------------|--------------------|---------------------|-------------------|-------------|-------------|-------------|-----------|------------|----------------|------|-----------|--------------|-----------|
| 58 | 58 | 62 | 55 | 62 | 60 | 56 | 59 | 56 | 52 | 61 | 55 | 56 | 63 | 58 | 49 | 57 | 58 | 60 | 56 |

Q. How would you rate performance in the following areas?

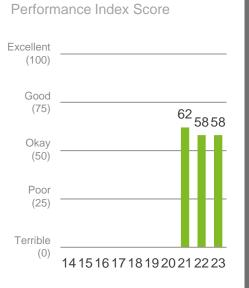
Base: All respondents excludes 'unsure' and 'no response' (n = 423).

Versionitin/eVersion/Datex 22/03/2023 od + okay # Small sample size (<20 respondents)



Your local shopping area / centre





Trend Analysis

MARKYT **Industry Standards**

Performance Index Score



Variances across the community

Performance Index Score

| Total | Home owner | Renting/other | Male | Female | No children | Have child 0-4 | Have child 5-11 | Have child 12-17 | Have child 18+ | 18-34 years | 35-49 years | 50-64 years | 65+ years | Disability | First Nations# | LOTE | East Ward | Central Ward | West Ward |
|-------|------------|---------------|------|--------|-------------|-------------------|--------------------|---------------------|-------------------|-------------|-------------|-------------|-----------|------------|----------------|------|-----------|--------------|-----------|
| 58 | 57 | 64 | 58 | 58 | 59 | 57 | 57 | 59 | 53 | 60 | 58 | 53 | 61 | 56 | 59 | 56 | 66 | 63 | 47 |

Q. How would you rate performance in the following areas?

Document SerID: 11409064 excludes 'unsure' and 'no response' (n = 705).

Versionitive/PersiongDatex 22/03/2023 od + okay # Small sample size (<20 respondents)



Overview of Community Variances

Summary of community variances

| | Total | Home owner | Renting/other | Male | Female | No children | Have child 0-4 | Have child 5-11 | Have child 12-17 | Have child 18+ | 18-34 years | 35-49 years | 50-64 years | 65+ years | Disability | First Nations# | LOTE | East Ward | Central Ward | West Ward |
|---|-------|------------|---------------|------|--------|-------------|----------------|-----------------|------------------|----------------|-------------|-------------|-------------|-----------|------------|-----------------|------|-----------|--------------|-----------|
| Overall place to live | 77 | 77 | 76 | 76 | 79 | 78 | 74 | 74 | 78 | 79 | 76 | 75 | 79 | 81 | 76 | <mark>63</mark> | 71 | 80 | 73 | 77 |
| GOVERNANCE | | | | | | | | | | | | | | | | | | | | |
| Governing organisation | 65 | 64 | 68 | 62 | 68 | 67 | 58 | 61 | 65 | 64 | 65 | 61 | 64 | 72 | 62 | 51 | 59 | 67 | 66 | 62 |
| Value for money from rates | 58 | 58 | 60 | 56 | 60 | 61 | 52 | 53 | 56 | 55 | 60 | 53 | 55 | 66 | 57 | 54 | 48 | 61 | 56 | 56 |
| Council's leadership | 55 | 55 | 59 | 52 | 60 | 58 | 50 | 53 | 52 | 52 | 56 | 50 | 54 | 63 | 57 | 40 | 50 | 57 | 58 | 53 |
| Embracing change, innovation and technology | 59 | 58 | 66 | 55 | 63 | 62 | 51 | 56 | 56 | 58 | 59 | 53 | 59 | 66 | 58 | 49 | 52 | 59 | 62 | 56 |
| Communication | 58 | 57 | 59 | 54 | 61 | 61 | 53 | 56 | 54 | 55 | 56 | 54 | 57 | 66 | 57 | 52 | 53 | 58 | 59 | 56 |
| Customer service | 64 | 64 | 66 | 62 | 67 | 67 | 62 | 59 | 63 | 62 | 67 | 60 | 64 | 69 | 63 | 60 | 56 | 63 | 69 | 63 |

Summary of community variances

| | Total | Home owner | Renting/other | Male | Female | No children | Have child 0-4 | Have child 5-11 | Have child 12-17 | Have child 18+ | 18-34 years | 35-49 years | 50-64 years | 65+ years | Disability | First Nations# | LOTE | East Ward | Central Ward | West Ward |
|---|-------|------------|---------------|-----------|--------|-------------|----------------|-----------------|------------------|----------------|-------------|-------------|-------------|-----------|------------|----------------|-----------|-----------|--------------|-----------|
| COMMUNITY DEVELOPMENT AND WELLBEIN | G | | | | | | | | | | | | | | | | | | | |
| Opportunities to be included and connected | 62 | 61 | 63 | 59 | 65 | 64 | 60 | 61 | 59 | 58 | 59 | 59 | 62 | 68 | 59 | 47 | 58 | 62 | 65 | 59 |
| Youth services and facilities | 61 | 60 | 67 | 56 | 66 | 64 | 60 | 57 | 52 | 59 | 62 | 58 | 62 | 66 | 59 | 43 | 58 | 64 | 64 | 56 |
| Family and children's services and facilities | 63 | 63 | 65 | 59 | 67 | 66 | 63 | 61 | 56 | 61 | 64 | 61 | 62 | 69 | 59 | 48 | 58 | 64 | 67 | 60 |
| Seniors' care, services and facilities | 62 | 61 | 63 | 58 | 66 | 66 | 52 | 58 | 57 | 61 | 55 | 57 | 66 | 69 | 58 | 50 | 54 | 60 | 65 | 62 |
| Disability access and inclusion | 58 | 58 | 58 | 56 | 61 | 60 | 56 | 55 | 53 | 61 | 53 | 55 | 63 | 65 | 53 | 40 | 56 | 57 | 63 | 57 |
| Recognising First Nations' culture / heritage | 66 | 67 | 55 | 66 | 67 | 67 | 67 | 68 | 66 | 63 | 62 | 64 | 69 | 71 | 62 | 52 | 58 | 66 | 70 | 63 |
| Multiculturalism and racial harmony | 65 | 66 | 62 | 65 | 66 | 66 | 69 | 67 | 64 | 58 | 64 | 65 | 63 | 70 | 65 | 43 | 60 | 66 | 67 | 63 |
| Community safety and crime prevention | 52 | 51 | 58 | 49 | 55 | 52 | 49 | 48 | 51 | 51 | 51 | 51 | 50 | 59 | 50 | 30 | 44 | 57 | 48 | 49 |
| Community safety patrols (CoSafe) | 56 | 55 | 61 | 53 | 59 | 56 | 58 | 58 | 57 | 53 | 55 | 56 | 54 | 60 | 58 | 40 | 49 | 60 | 53 | 54 |
| CCTV cameras | 49 | 49 | 55 | 47 | 52 | 51 | 44 | 49 | 49 | 48 | 46 | 48 | 50 | 56 | 49 | 37 | 45 | 52 | 50 | 47 |
| Community safety response by WA Police | 53 | 52 | 61 | 50 | 57 | 55 | 51 | 51 | 52 | 52 | 57 | 49 | 49 | 58 | 54 | 48 | 52 | 55 | 56 | 48 |
| Access to health and community services | 66 | 65 | 70 | 64 | 67 | 67 | 64 | 65 | 61 | 63 | 67 | 64 | 63 | 70 | 61 | 48 | 59 | 68 | 69 | 61 |
| Community buildings and halls | 65 | 65 | 65 | 64 | 66 | 68 | 58 | 62 | 62 | 63 | 66 | 61 | 64 | 69 | 62 | 55 | 58 | 66 | 69 | 61 |
| Public toilets | 51 | 50 | 54 | 51 | 51 | 53 | 47 | 52 | 47 | 49 | 51 | 50 | 49 | 55 | 52 | 35 | 49 | 51 | 53 | 50 |
| Sport and recreation facilities and services | 72 | 71 | 73 | 70 | 73 | 75 | 67 | 68 | 71 | 70 | 75 | 67 | 71 | 74 | 71 | 68 | 67 | 73 | 73 | 69 |
| Cockburn Aquatic and Recreation Centre | 80 | 80 | 83 | 77 | 82 | 82 | 81 | 77 | 80 | 78 | 82 | 77 | 80 | 82 | 81 | 74 | 75 | 82 | 80 | 77 |
| Playgrounds, parks and reserves | 73 | 73 | 71 | 71 | 74 | 76 | 68 | 70 | 73 | 72 | 71 | 71 | 72 | 79 | 75 | 63 | 67 | 74 | 71 | 72 |
| Coastal and marine facilities | 71 | 72 | 65 | 69 | 73 | 74 | 70 | 71 | 70 | 66 | 71 | 71 | 69 | 76 | 71 | 69 | 68 | 71 | 72 | 70 |
| Library services | 78 | 78 | 79 | 74 | 82 | 80 | 76 | 78 | 78 | 78 | 77 | 77 | 78 | 82 | 77 | 78 | 76 | 78 | 81 | 76 |
| Festivals and events | 68 | 67 | 70 | 64 | 71 | 70 | 65 | 68 | 69 | 67 | 64 | 67 | 71 | 72 | 72 | 63 | 63 | 66 | 71 | 67 |
| Art and cultural activities | 66 | 65 | 68 | 63 | 68 | 69 | 60 | 64 | 68 | 64 | 66 | 63 | 67 | 68 | 66 | 69 | 62 | 65 | 69 | 64 |
| Local history and heritage | 63 | 64 | 58 | 62 | 65 | 66 | 62 | 59 | 59 | 61 | 63 | 59 | 63 | 69 | 64 | 60 | 55 | 60 | 68 | 63 |



Summary of community variances

| | | | 2022/2017/2221 | 83928695268 | 10/1600/00/0 | | | | | | | | NV/ | 20025035888 | | V V V | | 000000000000000000000000000000000000000 | VAN | 000000000 |
|---|-------|------------|----------------|-------------|--------------|-------------|----------------|-----------------|------------------|----------------|-------------|-------------|-------------|-------------|------------|----------------|-----------|---|--------------|-----------|
| | Total | Home owner | Renting/other | Male | Female | No children | Have child 0-4 | Have child 5-11 | Have child 12-17 | Have child 18+ | 18-34 years | 35-49 years | 50-64 years | 65+ years | Disability | First Nations# | LOTE | East Ward | Central Ward | West Ward |
| LOCAL ENVIRONMENT | | | | | | | | | | | | | | | | | | | | |
| Responsible growth and development | 53 | 53 | 56 | 54 | 53 | 55 | 46 | 51 | 52 | 48 | 53 | 50 | 52 | 58 | 50 | 43 | 53 | 56 | 55 | 49 |
| Conservation and environmental management | 63 | 62 | 63 | 61 | 65 | 65 | 59 | 63 | 59 | 56 | 66 | 61 | 57 | 66 | 60 | 64 | 60 | 62 | 69 | 60 |
| Sustainable practices | 61 | 61 | 61 | 59 | 63 | 62 | 59 | 60 | 61 | 58 | 62 | 59 | 57 | 66 | 64 | 71 | 56 | 61 | 62 | 60 |
| Climate change | 57 | 57 | 57 | 56 | 59 | 59 | 53 | 58 | 55 | 55 | 57 | 53 | 56 | 63 | 58 | 62 | 53 | 57 | 59 | 56 |
| Streetscapes, trees and verges | 53 | 52 | 59 | 51 | 54 | 54 | 48 | 51 | 50 | 49 | 53 | 50 | 50 | 60 | 52 | 46 | 53 | 56 | 52 | 50 |
| Tree planting program | 49 | 49 | 56 | 47 | 52 | 53 | 44 | 45 | 48 | 43 | 52 | 46 | 46 | 56 | 51 | 56 | 45 | 50 | 50 | 49 |
| Kerbside bin collection services | 75 | 75 | 76 | 74 | 76 | 77 | 72 | 77 | 74 | 71 | 77 | 72 | 73 | 81 | 74 | 69 | 67 | 74 | 76 | 76 |
| Issues relating to noise, dust and odour | 50 | 49 | 59 | 47 | 54 | 53 | 43 | 47 | 47 | 52 | 52 | 47 | 49 | 56 | 48 | 50 | 46 | 57 | 43 | 49 |
| Animal management | 60 | 59 | 67 | 57 | 63 | 61 | 57 | 58 | 61 | 57 | 65 | 57 | 58 | 59 | 59 | 60 | 55 | 59 | 61 | 60 |
| MOVING AROUND | | | | | | | | | | | | | | | | | | | | |
| Local roads | 62 | 62 | 64 | 61 | 63 | 63 | 60 | 60 | 63 | 60 | 65 | 60 | 58 | 66 | 64 | 56 | 60 | 65 | 63 | 58 |
| Traffic management | 56 | 55 | 60 | 55 | 58 | 55 | 56 | 55 | 57 | 54 | 58 | 54 | 52 | 61 | 57 | 41 | 54 | 59 | 57 | 52 |
| Footpaths and cycleways | 59 | 59 | 60 | 60 | 58 | 61 | 53 | 56 | 60 | 55 | 60 | 56 | 57 | 63 | 59 | 55 | 57 | 60 | 63 | 55 |
| Lighting of streets and public places | 59 | 59 | 61 | 59 | 59 | 61 | 58 | 59 | 59 | 56 | 62 | 55 | 57 | 65 | 61 | 55 | 51 | 61 | 60 | 57 |
| ECONOMY | | | | | | | | | | | | | | | | | | | | |
| Economic development and job creation | 55 | 55 | 60 | 52 | 59 | 57 | 53 | 55 | 53 | 51 | 55 | 54 | 55 | 62 | 54 | 51 | 54 | 56 | 58 | 52 |
| Place to visit | 68 | 68 | 71 | 67 | 70 | 69 | 64 | 67 | 70 | 67 | 65 | 67 | 70 | 74 | 68 | 57 | 64 | 68 | 66 | 70 |
| Cockburn Central development and activation | 58 | 58 | 62 | 55 | 62 | 60 | 56 | 59 | 56 | 52 | 61 | 55 | 56 | 63 | 58 | 49 | 57 | 58 | 60 | 56 |
| Local shopping area / centre | 58 | 57 | 64 | 58 | 58 | 59 | 57 | 57 | 59 | 53 | 60 | 58 | 53 | 61 | 56 | 59 | 56 | 66 | 63 | 47 |
| | | | | | | | | | | | | | | | | | | | | |



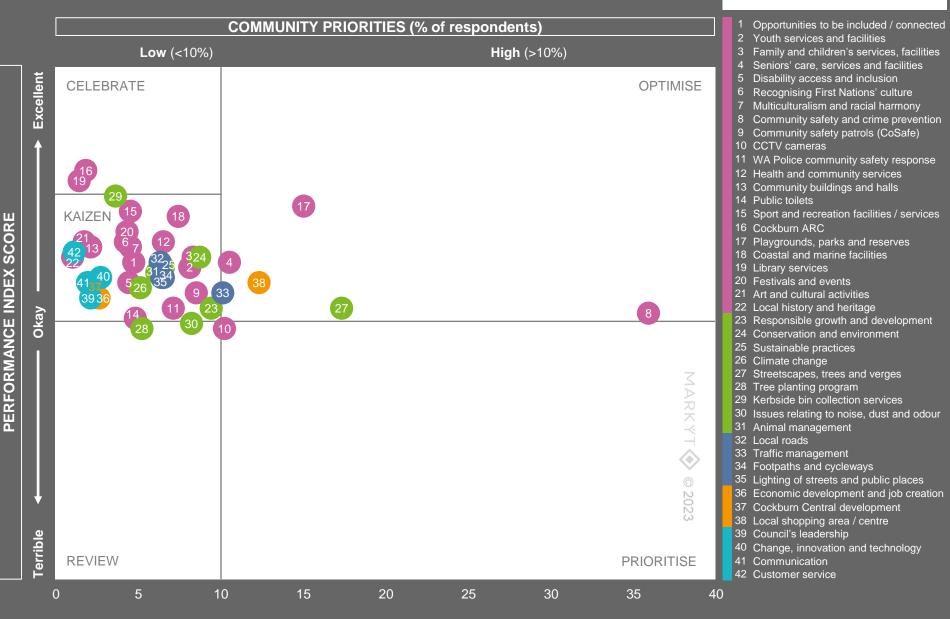


Other stakeholder groups

Document Set ID: 11409064 Version: 1, Version Date: 22/03/2023

MARKYT **O** Community Priorities

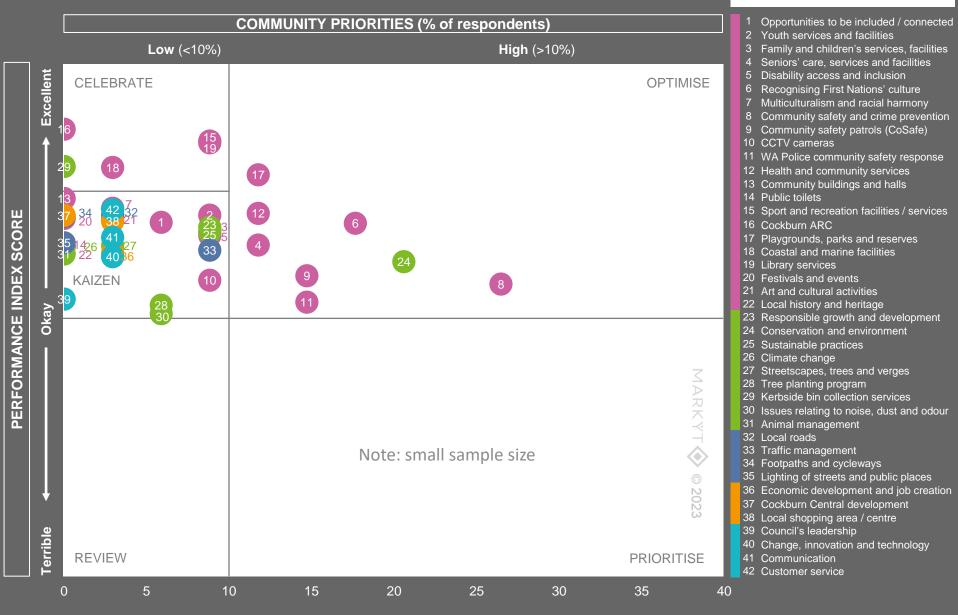
Residents



Q. How would you rate performance in the following areas? Base: All respondents, excludes unsure and no response. (n=varies)
Decument Set ID: 11409064
Over the next 10 years, which areas would you mostly like the City of Cockburn to focus on improving? Base: All respondents, excludes no response (n = 703)
Version: 1, Version Date: 22/03/2023

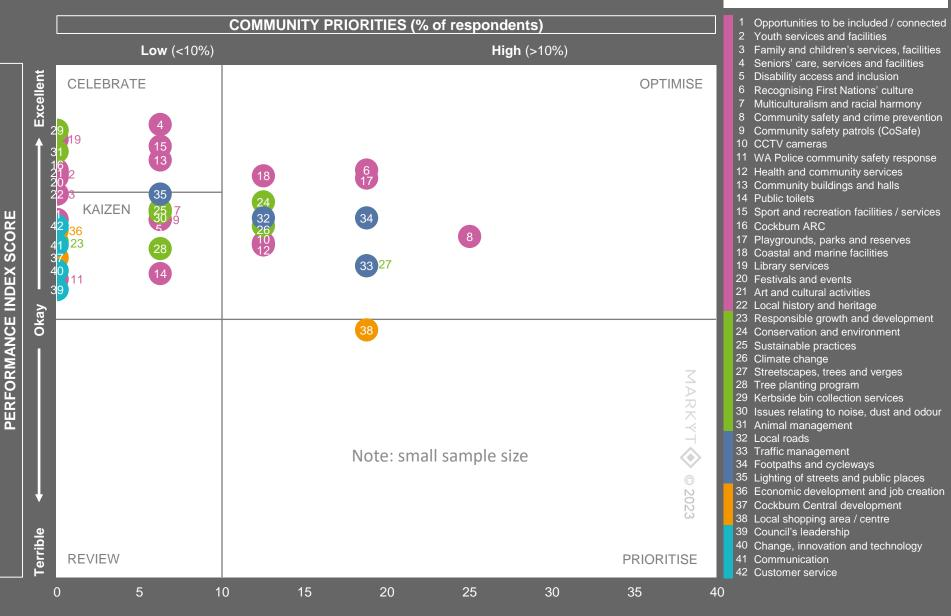
MARKYT **O** Community Priorities

Out of area ratepayers / visitors



Q. How would you rate performance in the following areas? Base: All respondents, excludes unsure and no response. (n=varies)
Decument Set ID: 11409064
Decument Set ID: 11409064
Version Pext 10 years, which areas would you mostly like the City of Cockburn to focus on improving? Base: All respondents, excludes no response (n = 34)
Version: 1, Version Date: 22/03/2023

MARKYT **O** Community Priorities



Q. How would you rate performance in the following areas? Base: All respondents, excludes unsure and no response. (n=varies)
Decument Set ID: 11409064
Decument Set ID: 11409064
Decument Set ID: 11409064
Version Part 10 years, which areas would you mostly like the City of Cockburn to focus on improving? Base: All respondents, excludes no response (n = 16)
Version: 1, Version Date: 22/03/2023



www.catalyse.com.au Office 3, 996 Hay Street, Perth WA 6000 PO Box 8007, Cloisters Square WA 6850 Phone +618 9226 5674 Email: info@catalyse.com.au Document \$e@D:201455064 Version: 1, Version Date: 22/03/2023

